Capital Budget Proposal Fiscal Years 2022 & 2023

Philip B. Scott, Governor

January 26, 2021



An act to appropriate and reallocate capital funds for various purposes and authorize the issuance of bonds.

All photography in this publication courtesy of the State Curator's office.

This book was printed on recycled paper by the Department of Building & General Services Print Shop, Middlesex, Vermont.

PHILIP B. SCOTT GOVERNOR



State of Vermont OFFICE OF THE GOVERNOR

January 26, 2021

Vermont Legislature 115 State Street Montpelier, VT 05633-5301

Dear Legislators:

I am pleased to present my third biennial Capital Budget consistent with the Capital Debt Affordability Advisory Committee's recommendation of \$123,180,000, an amount that remains unchanged from last biennium. Our collective challenge is to prioritize how we use these borrowed dollars to keep Vermont affordable by maintaining the infrastructure we have, especially our natural resources, trail systems and parks, to keep our commitment to the most vulnerable, and to rebuild and strengthen our economy in all 14 counties.

This capital budget includes investments that are part of my larger multi-million-dollar package to boost our recreation economy. It includes investments that revitalize and rehabilitate our spectacular state park system and enhance fishing and boating access and wildlife management areas. The pandemic has graphically illustrated the importance of our parks, trails and recreational areas that have provided Vermonters an outlet during these challenging times. With more funding directed to the upkeep and maintenance of our parks, we will be positioned to enhance their quality for the visitors of today and tomorrow. With additional investments in construction of ADA accessible cabins, we will continue to generate more interest, and additional revenue, by providing an experience that has proven to be popular with park visitors and an attraction to those who seek amenities beyond traditional lean-to's and tents.

The pandemic has also put a spotlight on the needs of our downtowns and village centers which are the heart of our communities. The Building Communities Grants Programs funded through the capital bill have supported innovative projects that rehabilitate and create new opportunities for jobs, recreation and culture in Vermont's historic downtowns, villages and rural communities, which make them more attractive to the new Vermonters we desperately need. With a boost in the amount of capital we invest in these grants to \$4.2 million, we can improve our ability to meet the requests for these unique grants that bring communities together and bolster our local and regional economies.

This budget also continues our commitment to investments that protect the most vulnerable with continued investments in state infrastructure, such as the replacement of the existing therapeutic residential facility and addressing life safety and security needs in our correctional facilities.

Over the years, we have worked to eliminate the funding of information technology (IT) projects with borrowed dollars and this budget achieves that goal. Additionally, a proposal to create a special fund for major IT projects will be part of my general fund budget proposal. Because of our work to consolidate IT and create the Agency of Digital Services, this fund can operate much like the capital bill by consolidating all our IT needs into one budget. That will bring the same level of transparency, prioritization, and flexibility to these funding decisions in the way we have achieved with capital projects. Seed money of nearly \$53 million to support a dozen projects will come from the one-time money generated by the extraordinary recent fiscal year 2021 revenue upgrade. Over the next biennium, my Administration will work with the Legislature to identify a sustainable funding mechanism for the future. As we learned during the pandemic, maintaining high-functioning, modern and secure technology to support state operations requires a more focused approach.

Despite the challenges we have faced individually and as a state during this pandemic, we must continue to grow the economy, make Vermont more affordable and protect the most vulnerable and I believe this budget accomplishes all three of these initiatives. I look forward to working with you and hearing your ideas as we work together this biennium.

Philip B. Scott, Governor

109 STATE STREET ♦ THE PAVILION ♦ MONTPELIER, VT 05609-0101 ♦ WWW.VERMONT.GOV TELEPHONE: 802.828.3333 ♦ FAX: 802.828.3339 ♦ TDD: 802.828.3345

	Fiscal Year 2022 - 2023 Capital Budget Request		FY22 - FY23 CAPITAL BUDGET Departmental Requests	ITAL BUDGET al Requests		FY22-F Gov	FY22-FY23 CAPITAL BUDGET Governor's Recommend	DGET	
line #	# Agency/Department: Project Description	Total Project Cost or Biennial Request	FY22 Department Request	artment est	FY22 & FY23 Total Department Request	Governor's Recommend FY22	Governor's Recommend FY23	Governor's Recommend Total	line #
Ι	Section 1: Agency of Administration								Ι
2	Buildings & General Services								2
З	Statewide: BGS Engineer/Architectural Cost - Annual Appropriation	\$7,371,916	3,624,474	3,747,442	7,371,916	3,624,474	3,747,442	7,371,916	3
4	Statewide: Major Maintenance - Annual Appropriation	\$14,445,000	7,098,000	7,347,000	14,445,000	7,098,000	7,347,000	14,445,000	4
5	Statewide: Physical Security Enhancements	\$517,000	254,000	263,000	517,000	250,000	250,000	500,000	5
9	Statewide: Reuse/Planning/Realignment/Contingency - Annual Appropriation	\$1,032,000	507,000	525,000	1,032,000	500,000	500,000	1,000,000	6
7	Burlington: 108 Cherry Street - Parking Garage	\$15,974,000	3,093,000	0	3,093,000	3,093,000	0	3,093,000	7
8	Springfield: SSCF - Door Control	\$5,250,000	2,100,000	700,000	2,800,000	2,100,000	700,000	2,800,000	8
9	Rutland: Asa Bloomer - Major Renovation	\$2,582,000	507,000	1,575,000	2,082,000	400,000	1,575,000	1,975,000	9
0I	Montpelier: Statehouse - HVAC Renovations	\$2,535,000	2,535,000	0	2,535,000	0	2,535,000	2,535,000	10
11	Newport: Courthouse Replacement	\$9,312,000	507,000	525,000	1,032,000	507,000	525,000	1,032,000	11
12	Statewide: MV, CR, NWCF, NESCF - door controls	\$5,598,000	1,268,000	1,837,000	3,105,000	0	671,000	671,000	12
13	Montpelier: Statehouse Carpets, seating, draperies, interior finishes	\$104,000	51,000	53,000	104,000	51,000	53,000	104,000	13
I4	Montpelier: 120 State Street - Steam Lines, Interior Renovation	\$11,017,000	\$0	\$525,000	525,000		525,000	525,000	14
15	Brattleboro: Courthouse - re-roof	\$1,778,000	\$203,000	\$1,575,000	1,778,000	0	100,000	100,000	15
16	Burlington: 32 Cherry-Parking Garage Renovations	\$2,729,000	\$865,000	\$896,000	1,761,000	0	865,000	865,000	16
17	Rutland: Multimodal Garage Renovation	\$13,781,000	\$609,000	\$0	609,000	0	609,000	609,000	17
18	Statewide: Stormwater Planning (Design and Implementation in out years)	\$6,660,000	\$609,000	\$1,470,000	2,079,000	0	609,000	609,000	18
19	Waterbury: WSOC-Historic Core Roof Replacements	\$24,074,000	\$3,043,000	\$3,149,000	6,192,000	1,043,000	3,149,000	4,192,000	19
20	Montpelier: 111 State Street-Renovation of Stack Area, HVAC Upgrades, and Elevator	\$11,254,000	\$0	\$158,000	158,000	0	158,000	158,000	20
21	Montpelier: State House-Exhibition/Interpretation Design and Construction	\$83,000	\$41,000	\$42,000	83,000	41,000	42,000	83,000	21
22	White River Jct : Courthouse - Renovation	\$8,472,000	\$1,521,000	\$3,149,000	4,670,000	0	1,521,000	1,521,000	22
23	Pittsford: Fire & Police Academy-Reno of Main Building (Structural, Electric, Heat Plant)	\$12,058,000			0			0	23
24	Montpelier: 133-109 State Street-Tunnel Waterproofing/Aiken Avenue Reconstruction	\$1,382,000			0			0	24
25		\$2,467,000			0			0	25
26	Windsor (SESCF): Demolition of Unsafe Unused Buildings	\$563,000			0			0	26
27	Montpelier: State House-Structural Repairs Design and Construction	\$1,273,000			0			0	27
28	Newport: NSCF - Boiler Replacement	\$5,209,000			0			0	28
29	Barre: Courthouse Renovations	\$9,106,000			0			0	29
30	Montpelier: 133 State Street - Windows	\$2,961,000			0			0	30
31	Montpelier: O&M Maintenance shop	\$1,164,000			0			0	31
32	Randolph Center: VAEL Maintenance Shop	\$494,000			0			0	32
33	Springfield: SSCF - Biomass Plant	\$3,829,000			0			0	33
34	Randolph Center: VTC/VAEL Shared Heat Plant	\$7,803,000			0			0	34
35	Montpelier: 133 State Street-Refit of Vacant Space on Basement Level	\$1,164,000			0			0	35
36	Montpelier: 109 State Street - HVAC Renovations and Exterior Shell Improvements	\$39,841,000			0			0	36
37	Swanton: NWSCF-Pave the Perimeter Road	\$2,037,000			0			0	37
38	Montpelier: State House-Mist System Design and Construction	\$582,000			0			0	38
39	Montpelier: Complex-Conversion from Steam to Hot Water	\$16,189,000			0			0	39

	Fiscal Year 2022 - 2023 Capital Budget Request		FY22 - FY23 CAPITAL BUDGET Departmental Requests	- FY23 CAPITAL BUDGET Departmental Requests		FY22-F Go	FY22-FY23 CAPITAL BUDGET Governor's Recommend	DGET	
line #	# Agency/Department: Project Description	Total Project Cost or Biennial Request	FY22 Department Request	FY23 Department Request	FY22 & FY23 Total Department Request	Governor's Recommend FY22	Governor's Recommend FY23	Governor's Recommend Total	line #
40									40
41	Agency of Administration	252,690,916	28,435,474	27,536,442	55,971,916	18,707,474	25,481,442	44,188,916	41
42									42
43	Section 2: Agency of Human Services								43
44	Middlesex Therapeutic Residential - Replacement	\$16,100,000	11,600,000	0	11,600,000	11,600,000	0	11,600,000	44
45	Women's Correctional Facility / AHS Multipurpose Campus Facility	TBD	1,000,000	10,000,000	11,000,000	500,000	1,000,000	1,500,000	45
46	Statewide: Correctional Facility - Life Safety and Security Need a and Enhancements	\$450,000	250,000	200,000	450,000	250,000	200,000	450,000	46
47	Department of VT Health Access: Integrated Eligibility and Enrollment	\$9,500,000	3,200,000	6,300,000	9,500,000	0	0	0	47
48									48
49	Agency of Human Services	26,050,000	16,050,000	16,500,000	32,550,000	12,350,000	1,200,000	13,550,000	49
50									50
51	Section 3: Judiciary								51
52	County Courthouse HVAC Systems	\$800,000	800,000	0	800,000	0	0	0	52
53	Barre Courthouse Security Renovations and Sally Port Addition	\$8,000,000	800,000	7,200,000	8,000,000	0	0	0	53
54					0			0	54
55	Judiciary	\$8,800,000	\$1,600,000	\$7,200,000	8,800,000	80	\$0	0	55
56									56
57	Section 4: Commerce and Community Development								57
58	Major Maintenance at all Sites: Annual Appropriations	\$700,000	350,000	350,000	700,000	350,000	350,000	700,000	58
59	Underwater Preserves: Annual Appropriations	\$50,000	25,000	25,000	50,000	25,000	25,000	50,000	59
60	Roadside Historic Markers: Annual Appropriations	\$50,000	25,000	25,000	50,000	25,000	25,000	50,000	60
61	Unmarked Burial Fund	\$98,000	63,000	35,000	98,000	63,000	0	63,000	61
62									62
63	Commerce and Community Development	\$898,000	463,000	435,000	898,000	463,000	400,000	863,000	63
64									64

	Fiscal Year 2022 - 2023 Capital Budget Request		FY22 - FY23 CA	FY22 - FY23 CAPITAL BUDGET		FY22-I Gd	FY22-FY23 CAPITAL BUDGET Governor's Recommend	DGET	
line #	:# Agency/Department: Project Description	Total Project Cost or Biennial Request	Department FY22 Department Request	Department FY23 Department quest	FY22 & FY23 Total Department Request	Governor's Recommend FY22	Governor's Recommend FY23	Governor's Recommend Total	line #
65	5 Section 5: Building Communities Grants								65
99	Historic Preservation Grants	\$400,000	200,000	200,000	400,000	300,000	300,000	600,000	99
67	7 Historic Barns and Agricultural Grants: Annual Appropriations	\$400,000	200,000	200,000	400,000	300,000	300,000	600,000	67
68	8 Cultural Facilities Grant: Annual Appropriations	\$400,000	200,000	200,000	400,000	300,000	300,000	600,000	68
69	7 Recreational Facilities Grants: Annual Appropriations	\$400,000	200,000	200,000	400,000	300,000	300,000	600,000	69
20	7 Human services and education facilities: Annual Appropriations: Human Services	\$200,000	100,000	100,000	200,000	150,000	150,000	300,000	20
71	/ Human services and education facilities: Annual Appropriations: education	\$200,000	100,000	100,000	200,000	150,000	150,000	300,000	71
72	2 Regional Economic Development Grant Program	S400,000	200,000	200,000	400,000	300,000	300,000	600,000	72
73	3 Agricultural Fair Capital Projects: Competitive Grants Program	\$400,000	200,000	200,000	400,000	300,000	300,000	600,000	73
74									74
75	5 Building Communities Grants	\$2,800,000	1,400,000	1,400,000	2,800,000	2,100,000	2,100,000	4,200,000	75
76									76
77	7 Section 6: Agency of Education								77
78	8 Emergency Aid for School Construction	\$200,000	1 00,000	100,000	200,000	50,000	50,000	100,000	78
79									79
80	7 Agency of Education	\$200,000	100,000	100,000	200,000	50,000	50,000	100,000	80
81									81
82	2 Section 7: University of Vermont								82
83	3 Construction, Renovations, Major Maintenance	\$4,100,000	2,000,000	2,100,000	4,100,000	1,000,000	1,000,000	2,000,000	83
84									84
85	5 University of Vermont	4,100,000	2,000,000	2,100,000	4,100,000	1,000,000	1,000,000	2,000,000	85
86									86
87	7 Section 8: Vermont State Colleges								87
88	8 Construction, Renovations, Major Maintenance	88,000,000	4,000,000	4,000,000	8,000,000	2,000,000	2,000,000	4,000,000	88
89	VSCS Transformation	\$20,000,000	10,000,000	10,000,000	20,000,000	0	0	0	89
90	7 Major Maintenance Emergency Fund	87,000,000	3,500,000	3,500,000	7,000,000	0	0	0	06
16	I Energy Conservation	\$4,500,000	4,500,000		4,500,000	0	0	0	16
92									92
93	Vermont State Colleges	39,500,000	22,000,000	17,500,000	39,500,000	2,000,000	2,000,000	4,000,000	93
94									94


Capital Budget Request.xlsx

	Fiscal Year 2022 - 2023 Capital Budget Request		FY22 - FY23 CAPITAL BUDGET Departmental Requests	PITAL BUDGET al Requests		FY22-F Gov	FY22-FY23 CAPITAL BUDGET Governor's Recommend	GET	
line #	Agency/Department: Project Description	Total Project Cost or Biennial Request	FY22 Department Request	FY23 Department Request	FY22 & FY23 Total Department Request	Governor's Recommend FY22	Governor's Recommend FY23	Governor's Recommend Total	line #
95	Section 9: Agency of Natural Resources								95
96	Drinking Water Supply -Drinking Water State Revolving Fund 20% Match	\$4,428,925	2,215,714	2,213,211	4,428,925	2,215,714	2,213,211	4,428,925	96
97	Contaminants of Emerging Concern Special Fund	\$500,000	300,000	200,000	500,000	0	0	0	97
98	Dam safety and hydrology projects- DEC	\$1,115,000	310,000	805,000	1,115,000	310,000	805,000	1,115,000	98
66	Waterbury Dam Spillway Project	\$20,100,000	2,700,000	2,700,000	5,400,000	750,000	750,000	1,500,000	99
001	State Share (10%) of Federal Superfund and State Lead Hazardous Waste	\$10,400,000	0	0	0	0	0	0	100
101	Forest, Parks and Recreation - State Parks Major Maintenance	\$10,010,000	4,935,000	5,075,000	10,010,000	4,935,000	5,075,000	10,010,000	101
102	FPR - Rustic Cabin Construction Program	\$1,797,586			0	500,000	500,000	1,000,000	102
103	FPR - 3 acre Stornwater Rule Compliance	\$3,341,800	107,000	222,000	329,000	107,000	222,000	329,000	103
104	Gifford Woods and Groton Forest Park Maintenance Facilities	\$2,635,000	480,000	2,155,000	2,635,000	480,000		480,000	104
105	Fishing Access Area	\$200,000	100,000	100,000	200,000	100,000	100,000	200,000	105
106	Conservation Camps	\$45,000	45,000	0	45,000	45,000	0	45,000	106
107	Fishing Opportunities: Hatchery Improvements	\$1,764,000	1,016,000	748,000	1,764,000	835,000	748,000	1,583,000	107
108	Shooting range improvements	\$30,000	10,000	20,000	30,000	10,000	20,000	30,000	108
109	Fish and Wildlife Public Access Infrastructure	\$265,000	87,500	177,500	265,000	87,500	177,500	265,000	109
110	Fish and Wildlife Dept Buildings infrastructure improvements	\$225,000	187,000	38,000	225,000	187,000	38,000	225,000	110
111									111
112	Agency of Natural Resources	\$56,857,311	\$12,493,214	\$14,453,711	26,946,925	\$10,562,214	\$10,648,711	21,210,925	112
113									113
114	Section 10: Clean Water								114
115	Agency of Agriculture, Food & Markets								115
116	Water Quality Grants	\$3,436,109	3,436,109		3,436,109	3,436,109		3,436,109	116
117	Agency of Natural Resources - Department of Environmental Conservation								117
118	Clean Water State Revolving Fund - CWSRF	\$1,563,891	1,563,891		1,563,891	1,563,891		1,563,891	118
119	Municipal Pollution Control Grants	\$3,300,000	3,300,000		3,300,000	3,300,000		3,300,000	119
120	Agency of Natural Resources - Forest, Parks and Recreation								120
121	Forestry Access Road Water Quality Improvements	\$500,000	500,000		500,000	500,000		500,000	121
122	Vermont Housing and Conservation Board								122
123	Agricultural Water Quality Projects	\$900,000	900,000		900,000	900,000		900,000	123
124	Land Conservation and Water Quality Projects	\$1,300,000	1,300,000		1,300,000	1,300,000		1,300,000	124
125	Clean Water FY 2023 Request	\$12,000,000		12,000,000	12,000,000		11,000,000	11,000,000	125
126									126
127	Clean Water	\$23,000,000	\$11,000,000	\$12,000,000	23,000,000	\$11,000,000	\$11,000,000	22,000,000	127
128									128

	Fiscal Year 2022 - 2023 Capital Budget Request		FY22 - FY23 CAPITAL BUDGET Departmental Requests	ITAL BUDGET al Requests		FY22-F' Gov	FY22-FY23 CAPITAL BUDGET Governor's Recommend	DGET d	
line #	Agency/Department: Project Description	Total Project Cost or Biennial Request	FY22 Department Request	artment est	FY22 & FY23 Total Department Request	Governor's Recommend FY22	Governor's Recommend FY23	Governor's Recommend Total	line #
129	Section 11: Military								129
130	Major Maintenance; Land Acquisitions; Renovations; Federal Match Construction	\$2,976,000	1,393,000	1,583,000	2,976,000	900,000	900,000	1,800,000	130
131									131
132	Military	2,976,000	1,393,000	1,583,000	2,976,000	900,000	900,000	1,800,000	132
133									133
134	Section 12: Department Public Safety								134
135	Shaftsbury: New Build, Field Station	\$6,786,195	1,014,000	5,772,195	6,786,195			0	135
136	Williston: Williston Public Safety Field Station	\$18,768,488	5,618,488		5,618,488	5,618,488		5,618,488	136
137	Pittsford: Feasibility Study, Vermont Police Academy	\$50,000	50,000	0	50,000		50,000	50,000	137
138	Clarendon: New Build, Field Station (Rutland)	\$7,873,712	0	1,049,490	1,049,490			0	138
139	St Johnsbury: New Build or Renovation to be Determined, Field Station	\$7,269,543	0	0	0			0	139
140	Middlesex: Renovation, Field Station (Berlin)	\$3,200,000	500,000	0	500,000	500,000		500,000	140
141									141
142	Public Safety	43,947,938	7,182,488	6,821,685	14,004,173	6,118,488	50,000	6,168,488	142
143									143
144	Section 13: Agency of Agriculture, Food & Markets								144
145	Eastern States Exposition - Vermont Building, Major Maintenance	\$610,000	260,000	350,000	610,000	260,000	350,000	610,000	145
146									146
147	Agency of Agriculture	\$610,000	\$260,000	\$350,000	610,000	\$260,000	\$350,000	610,000	147
148									148
149	Section 14: Vermont Rural Fire Protection								149
150	Dry Hydrant Program- Continue Program Grants: Annual Appropriations	\$250,000	125,000	125,000	250,000	125,000	125,000	250,000	150
151									151
152	Vermont Rural Fire Protection	250,000	125,000	125,000	250,000	125,000	125,000	250,000	152
153									153
154	Section 15: Department of Labor								154
155	Montpelier: Dept of Labor-Facilities Modernization Project	\$8,021,000	507,000	1,575,000	2,082,000	500,000	1,000,000	1,500,000	155
156									156
157	Department of Labor	\$8,021,000	\$507,000	\$1,575,000	2,082,000	\$500,000	\$1,000,000	1,500,000	157
158									158
159	Section 16: Vermont Housing and Conservation Board								159
160	Housing and Conservation	\$7,600,000	3,800,000	3,800,000	7,600,000	1,800,000	1,800,000	3,600,000	160
161									161
162	Vermont Housing and Conservation Board	\$7,600,000	3,800,000	3,800,000	7,600,000	1,800,000	1,800,000	3,600,000	162
163									163
164	Section 17: Agency of Digital Services								164
165	Vermont Center For Geographic Information -Digital Orthophotography Mapping	\$250,000	125,000	125,000	250,000	125,000	125,000	250,000	165
166	DMV Core System Replacement IT Project [Submitted by DMV]	\$54,500,000	15,250,000	15,500,000	30,750,000	0	0	0	166
167									167
168	Agency of Digital Services	54,750,000	15,375,000	15,625,000	31,000,000	125,000	125,000	250,000	168
169									169

	Fiscal Year 2022 - 2023 Capital Budget Request		FY22 - FY23 CAPITAL BUDGET Departmental Requests	- FY23 CAPITAL BUDGET Departmental Requests		FY22-F Gor	FY22-FY23 CAPITAL BUDGET Governor's Recommend	GET	
line #	Agency/Department: Project Description	Total Project Cost or Biennial Request	FY22 Department Request	FY23 Department Request	FY22 & FY23 Total Department Request	Governor's Recommend FY22	Governor's Recommend FY23	Governor's Recommend Total	line #
170	TOTAL - CAPITAL PROJECTS	533,051,165	124,184,176	129,104,838	253,289,014	68,061,176	58,230,153	126,291,329	170
171	Proposed Funding Available								171
172	Section 18 Reallocations & Transfers		,						172
173	Public Safety - 2140991801 - School Safety & Security Grant		840,000		840,000	840,000		840,000	173
174	Public Safety - 2140991901 - School Safety and Security		34,000		34,000	34,000		34,000	174
175	Public Service - 2240991801 - VTA Wireless Network		898,451		898,451	898,451		898,451	175
176	DOL - 4100991901 - ACTE Equip Grant Pilot		262,691		262,691	262,691		262,691	176
177	DOL - 4100992001 - ACTE Equip Grant Pilot		299,809		299,809	299,809		299,809	177
178	BGS - 1708400210 - 109 and 111 State Street		31,250		31,250	45,128		45,128	178
179	BGS - 1808400230 - 109 and 111 State Street		45,128		45,128	31,250		31,250	179
180	BGS - 2004200230 - Windsor (former SECF): Renovation cost for relocation of F&W and FPR		700,000		700,000	700,000		700,000	180
181									181
182	Total Reallocations/Transfers FY 2022/2023		3,111,329	0	3,111,329	3,111,329	0	3,111,329	182
183									183
184	Section 19: General Obligation Bonds and Appropriations								184
185	Capital Borrowing: GF Bonding		123, 180, 000	0	123,180,000	123,180,000	0	123, 180, 000	185
186									186
187	Total		123, 180, 000	0	123,180,000	123,180,000	0	123,180,000	187
188									188
189	TOTAL FUNDS AVAILABLE		126,291,329	0	126,291,329	126,291,329	0	126,291,329	189
061									190
191	SUMMARY								191
192	Total Spending		124,184,176	129,104,838	253,289,014	68,061,176	58,230,153	126,291,329	192
193	Revenues Available		126,291,329	2,107,153	126,291,329	126,291,329	58,230,153	126,291,329	193
194	Difference		2,107,153	(126,997,685)	(126,997,685)	58,230,153	'		194

TABLE OF



	ICY OF ADMINISTRATION INTRODUCTIONi rt of Capital Debt Affordability Advisory Commentary	-ii
TREA	SURER'S LETTER	iii
	ION 1. AGENCY OF ADMINISTRATION	:=
SECI	DEPARTMENT OF BUILDINGS AND GENERAL SERVICES	
1. 2. 3. 4. 5. 6. 7. 8. 9. 10. 11. 12. 13. 14. 15. 16. 17. 18.	BGS ~ Engineering/Architectural Costs Major Maintenance Building Maintenance Appropriations Chart Physical Security Enhancements Reuse/Planning/Realignment/Contingency Burlington ~ 108 Cherry Street – Parking Garage Repairs Springfield ~ Southern State Correctional Facility – Door Controls Rutland ~ Asa Bloomer Building – Major Renovation Montpelier ~ State House HVAC Renovation Newport ~ Court House Replacement Statewide ~ Correctional Facilities Door Controls Montpelier ~ State House Carpets, Seating, Draperies, and Interior Finishes Montpelier ~ 120 State Street Steam Lines and Interior Renovation Burlington ~ 32 Cherry Street Parking Garage Renovations Rutland ~ Multimodal Garage Renovations Statewide ~ Stormwater Planning Waterbury ~ WSOC Historic Core Roof Replacements Montpelier ~ 111 State Street Renovation of Stack Area, HVAC Upgrades and Elevator	.2 .3 .4 .5 .6 .7 8 9 10 11 12 13 14 15 16 16 16
19. 20.	Montpelier ~ State House Exhibition/Interpretation Design and Construction	18

SECTION 2. AGENCY OF HUMAN SERVICES

1.	Middlesex ~ Therapeutic Residential - Replacement	21
	Women's Correctional Facility / AHS Multipurpose Campus Facility	
	Statewide ~ Correctional Facility Life Safety and Security	
•••		

SECTION 3. JUDICIARY

1.	No recommendation in this section	25

SECTION 4. AGENCY OF COMMERCE AND COMMUNITY DEVELOPMENT

1.	Historic Sites Maintenance	. 27
2.	Underwater Preserves	. 27
3.	Roadside Historic Markers	. 27
4.	Unmarked Burial Fund	. 28

SECTION 5. BUILDING COMMUNITIES GRANTS

1.	Historic Preservation Grants	29
2.	Historic Barns and Agricultural Grants	29
	Cultural Facilities Grants	
4.	Recreational Facilities Grants	30
5.	Regional Economic Development Grants	30
	Human Services Grants	
7.	Educational Facilities Grants	30
	Agricultural Fair Capital Projects	

SECTION 6. AGENCY OF EDUCATION

1.	Emergency Aid for Scho	ol Construction	31
----	------------------------	-----------------	----

SECTION 7. UNIVERSITY OF VERMONT

1. (Construction / Renovations /	Major Maintenance	33
------	------------------------------	-------------------	----

SECTION 8. VERMONT STATE COLLEGES

1.	Construction / Renovations / Major Maintenance	35

SECTION 9. AGENCY OF NATURAL RESOURCES

1.	Drinking Water Supply – Drinking Water State Revolving Fund	37
2.	Dam Safety and Hydrology Projects – DEC	37
3.	Waterbury Dam Spillway Project	37
	Forests and Parks Major Maintenance	
	Rustic Cabin Construction Program	
	3-Acre Storm Water Compliance	
	Gifford Woods and Groton Forest Park Maintenance Facilities	
8.	Fishing Access Areas	38

9.	Conservation Camps	38
10.	Hatchery Improvements	39
	Shooting Range Improvements	
	Fish and Wildlife Public Access Infrastructure	
	Fish and Wildlife Department Buildings Infrastructure Improvements	

SECTION 10. CLEAN WATER

1.	Water Quality Grants	. 41
	Clean Water Revolving Fund	
	Municipal Pollution Control Grants	
	Forestry Access Road Water Quality Improvements	
5.	Agricultural Water Quality Projects	. 42
	Land Conservation Water Quality Projects	
	Clean Water FY2021 Request	
====		===

SECTION 11. MILITARY

1.	Major Maintenance; Land Acquisitions; Renovations;
	Federal Match Construction
====	

SECTION 12. DEPARTMENT OF PUBLIC SAFETY

1. \	Williston ~ State Police Barracks	47
2.	Pittsford ~ Police Academy Feasibility Study	47
3.	Middlesex ~ Renovation of State Police Field Station (Berlin)	48

SECTION 13. AGENCY OF AGRICULTURE, FOOD AND MARKETS

1.	Vermont Building at Eastern States Expo 4	9

SECTION 14. VERMONT RURAL FIRE PROTECTION

1.	Dry Hydrant Program – Continue Program Grants: Annual Appropriations	1

SECTION 15. DEPARTMENT OF LABOR

1.	Montpeli	er ~ Department of Labor Facilities Modernization	
SEC	TION 16.	VERMONT HOUSING AND CONSERVATION BOARD	
1.		and Conservation	
SEC		AGENCY OF DIGITAL SERVICES	
		rthophotographic Quadrangle	
		REALLOCATIONS & TRANSFERS	
SEC	TION 19. TRANSF	GENERAL OBLIGATION BONDS, APPROPRIATIONS AND ERS	61
	TRANSF	GENERAL OBLIGATION BONDS, APPROPRIATIONS AND ERS PROPERTY TRANSACTIONS	
SEC	TRANSF TION 20.	ERS	63
SEC SEC SEC	TRANSF TION 20. TION 21. TION 22.	ERS PROPERTY TRANSACTIONS	63 65 67

ADMINISTRATION



AGENCY OF ADMINISTRATION INTRODUCTION Debt Affordability Committee Report – Background

The Capital Debt Affordability Advisory Committee (CDAAC) was established in 1990. Its primary mission is to make an annual advisory recommendation to the Governor and to the Legislature for the maximum amount of new long-term net-tax-supported debt that prudently may be authorized for the next two fiscal years. The eight-member Committee is comprised of the Secretary of Administration, the State Treasurer (Chair), the Auditor of Accounts (non-voting member), an individual selected by the Vermont Municipal Bond Bank, two individuals appointed by the Governor, the Legislative Economist or other designee of the Joint Fiscal Office, and one individual appointed by the State Treasurer.

In forming its recommendations, the Committee has historically considered key affordability standards including State debt per capita, State debt as a percentage of personal income, and projected annual debt service as a percent of projected State revenues. In 2008, the Legislature expanded the Committee's charge to include consideration of the impact of capital spending upon the economic conditions of the State and the cost-benefit analysis of various levels of debt, types of debt and maturity schedules.

The CDAAC benchmarks the State of Vermont against other triple-A rated states in formulating its recommendation for the maximum authorization amount of net-tax-supported debt to be issued each fiscal year. The Committee is guided annually by Vermont's ability to meet the triple-A rated state, five-year averages for the mean and median of per capita debt load, and debt as a percentage of personal income, based on this capacity while maintaining the highest possible credit-rating and remaining within the guidelines adopted by the Committee.

Based on data from Moody's:

- Vermont's 5-year average debt per capita figure is \$1,052, which is above both the 5-year mean (\$928) and 5-year median (\$647) for triple-A rated states.
- Vermont's 2019 net tax supported debt as a percentage of personal income is 2.1%, which is above both the 5-year mean (1.9%) and the 5-year median (1.5%) for triple-A rated states. With respect to the amount of debt service paid out of operating revenues (general fund and transportation, and not education fund), the CDAAC currently follows a 6.0% guideline. At present, the State's debt service liability represents approximately 4.31% of operating funds, safely within CDAAC guidelines.

FY22-23 Recommended Debt Authorization

The Committee recommends a maximum 2-year net-tax-supported debt authorization not to exceed \$123,180,000 for the fiscal years 2022 and 2023. This recommendation represents no increase from the \$123,180,000 2-year recommendation for fiscal years 2020 and 2021.

Rationale for Recommendations

The Committee provided the following rationale for its \$123,180,000 2-year recommendation:

• Authorization of this level of debt complies with the State's triple-A debt guidelines.

• Authorization of this level of debt is consistent with the current expectations of the rating agencies, and we believe this authorization demonstrates that the State continues to manage its debt issuance program in a prudent and restrained manner.

Vermont's Credit Rating

Moody's Investors Service, Standard & Poor's, and Fitch Ratings are the primary organizations that assign credit ratings to state and municipal debt. These credit ratings inform investors as to the relative risk of the issuing state or municipality and are based on the issuer's financial health and economic outlook. Credit ratings rank state issuers from the highest, a triple-A rating to the lowest investment grade rating, a triple-B rating. States and municipalities with lower credit ratings must pay higher interest rates when issuing bonds.

Vermont's general obligation debt is currently rated double-A plus (second highest) by Fitch Ratings, double-A (second highest) by Moody's Investors Service and double-A plus (second highest) by Standard & Poor's. These ratings make Vermont one of the highest-rated states in the Country. In 2019, Standard & Poor's revised its outlook to negative from stable on the State of Vermont's general obligation (GO) and moral obligation debt outstanding. Continued prudence with regards to borrowing practices could help Vermont reverse this outlook and achieve triple-A ratings from all three rating agencies.

Rating agencies look at a variety of data when considering a bond rating. The Official Statement, or bond prospectus, is a critical document as are the State's most recent financial statements. Telephonic and in-person meetings with the ratings agencies are also held, at which time the agencies are given the opportunity to ask specific questions about the documentation provided in connection with a proposed debt issuance, as well as make inquiries and informal judgments about the State's economy, its overall financial condition, and overall management of the State's fiscal affairs.

It is critically important for Vermont to continue to at least maintain and, if possible, improve upon its current bond ratings. The State's practices of maintaining debt ratios in accordance with CDAAC guidelines and of issuing debt with level annual principal installments represent debt management characteristics that have allowed Vermont's highly rated bonds to be issued at increasing annual amounts to cost-effectively fund infrastructure and other capital improvements; these sound practices should be continued. Not only does Vermont's credit rating impact what it pays on its general obligation debt, its rating also affects municipal bond ratings and the quasi-public bodies that also issue bonds, such as the Municipal Bond Bank and the Vermont Housing Finance Agency. The State's bond rating is an important measure to be zealously defended and guarded against to help ensure the lowest cost financing for Vermonters.

LETTER FROM TREASURER



ELIZABETH A. PEARCE STATE TREASURER

RETIREMENT DIVISION TEL: (802) 828-2305 FAX: (802) 828-5182



UNCLAIMED PROPERTY DIVISION TEL: (802) 828-2407

> ACCOUNTING DIVISION TEL: (802) 828-2301 FAX: (802) 828-2884

STATE OF VERMONT OFFICE OF THE STATE TREASURER

TO: Governor Phil Scott
 Susanne Young, Secretary of Administration
 Mitzi Johnson, Speaker of the House of Representatives
 Tim Ashe, Senate President Pro Tempore
 Alice Emmons, Chair, House Committee on Corrections and Institutions
 Joe Benning, Chair, Senate Committee on Institutions
 Stephen Klein and Members, Joint Fiscal Committee
 FROM: Beth Pearce, State Treasurer Mathematical

DATE: October 30, 2020

RE:

Capital Debt Affordability Advisory Committee Report for 2020

Pursuant to 32 V.S.A. §1001, I am pleased to deliver on behalf of the Capital Debt Affordability Advisory Committee ("Committee" or "CDAAC") its "Recommended Annual Net Tax-Supported Debt Authorization" Report for 2020 ("Report"). The Committee's two-year debt recommendation for fiscal years 2022 and 2023 is \$123,180,000, reflecting no change from the previous biennium's recommendation of \$123,180,000.

As noted in the Report, the more limited debt issuance among the triple-A rated states over the past several years, combined with the State issuing more debt than it has been retiring, has weakened the State's relative position compared to its peers. While the Committee has recommended reductions in authorizations over the past three biennia, resulting in a 23% reduction in recommended issuance, the Committee is also cognizant of the unprecedented economic repercussions from the COVID-19 pandemic. The Committee therefore decided not to change its biennial recommendation from the current level.

In 2019, the Committee recommended that CDAAC establish a working group to evaluate the best use of bond premium and the benefits of the State increasing its Pay-go funds, and report recommendations to the full CDAAC. While much of this work was interrupted by COVID, we expect to complete these tasks over the next year, including incorporating a review of the capital budget and 10-year capital program to provide suggestions regarding the funding of deferred maintenance consistent with CDAAC's past discussions and rating agency guidance. In addition, the working group will undertake a review of metrics used to develop future recommendations for debt affordability and the resulting debt issuance.

I would like to thank the Committee for its work this year. Please contact me with any questions.

109 STATE STREET • MONTPELIER, VERMONT 05609-6200 TREASURER: (802) 828-1452 • TOLL-FREE (in VT only): 1-800-642-3191 www.vermonttreasurer.gov

iv

BUILDINGS AND

GENERAL SERVICES



SECTION 1

AGENCY OF ADMINISTRATION

SEC. 1 APPROPRIATIONS: DEPARTMENT OF BUILDINGS & GENERAL SERVICES

The sum of \$44,188,916 is the total amount requested for fiscal years 2022 and 2023 to be appropriated to the Department of Buildings and General Services (BGS). The Commissioner is authorized to direct funds appropriated in this Section to the projects contained in this Section; the individual allocations in this Section are estimates only:

The following sums are requested for Fiscal Years 2022 and 2023:

Summary		Current	Budget	Budget	Future Requirements			
Cost Allocation:	Through FY '20	Year FY '21	Year FY '22	Year FY '23	FY '24	FY '25	FY '26- FY '31	Totals
Planning & Design, Outside Consultants								
Site Acquisition								
Construction								
Fit-Up								
Total Appropriation for Fiscal Year(s)	3,584	3,735	3,624	3,747	4,410	4,564	30,941	54,605

2. <u>Statewide Major Maintenance</u>\$14,445,000

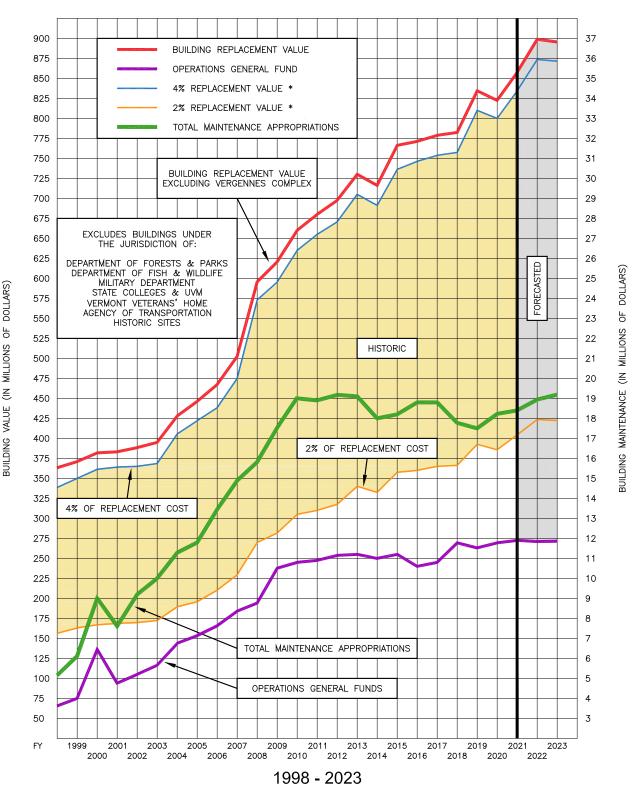
The Department of Buildings and General Services (BGS) is responsible for the maintenance of approximately 236 buildings statewide, a public investment with a replacement value of about \$899,171,023. Many of these structures are more than thirty-five (35) years old and some are well over sixty-five (65) years old. The maintenance budget for the management of this infrastructure should be between 2% and 4% of the value of the infrastructure (3% is about \$ \$26,975,131). The operating budget for maintenance is about \$ \$11,826,206 for fiscal year 2022, which covers salaries and routine maintenance. The requests for \$7,098,000 for FY 2022 and \$7,347,000 for FY 2023 are targeted for major replacements or repairs of infrastructure that cannot be accomplished through operating revenues. (See graphical representation on next page.) One of the reasons for our relatively high monetary request for the foreseeable future is that we are completing the Facility Condition Assessments, which have brought to light many necessary repairs, replacements and upgrades needed at our correctional and other facilities.

Examples of proposed projects include:

Floor Coverings Elevator Retrofits Re-Paving Projects Heating System Replacements Fire Alarm System Replacements Roof Repairs & Replacements Parking Garage Maintenance Roof Repairs & Replacements Parking Garage Maintenance Building Masonry Cleaning & Repair Window Replacements HVAC Duct Cleaning & Re-Balancing Ventilation System Repairs & Improvements Building & Utility Infrastructure Repairs Asbestos and Lead Abatement Indoor Air Quality Management Asbestos and Lead Abatement Indoor Air Quality Management

Summary	Approved	Current	Budget	Budget	Futu	Future Requirements			
Cost Allocation:	Through FY '20	Year FY '21	Year FY '22	Year FY '23	FY '24	FY '25	FY '26- FY '31	Totals	
Planning & Design, Outside Consultants									
Site Acquisition									
Construction	6,500	7,328	7,098	7,347	7,604	7,870	53,354	97,101	
Fit-Up									
Total Appropriation for Fiscal Year(s)	6,500	7,328	7,098	7,347	7,604	7,870	53,354	97,101	

BUILDINGS AND GENERAL SERVICES BUILDINGS MAINTENANCE APPROPRIATIONS - FY22 / FY23



* TOTAL MAINTENANCE APPROPRIATIONS SHOULD BE BETWEEN 2% – 4% OF THE TOTAL BUILDING REPLACEMENT VALUE (SHADED AREA) IN ORDER TO PROPERLY MAINTAIN THE INFRASTRUCTURE ACCORDING TO THE AMERICAN PUBLIC WORKS ASSOCIATION. (SEE PUBLICATION: SPECIAL REPORT 3 60 – COMMITTING TO THE COST OF OWNERSHIP.)

** OPERATIONS = 40% X FEE FOR SPACE COST (TOTAL)

*** CONSIDERS LOSSES AT WATERBURY STATE COMPLEX

FISCAL YEAR (FY)	2012	2013	2014	2015	2016	2017	2018	2019	2020	2021	2022	2023
MAJOR MAINTENANCE (x100)	8,000	7,900	7,000	7,000	8,210	8,000	6,000	6,000	6,500	6,500	7,098	7,347
OPERATION GNRL. FUND (x100)	11,160	11,200	10,983	11,203	10,601	10,800	11,746	11,513	11,741	11,878	11,826	11,849
TOTAL MAINT. APPRO. (x100)	19,160	19,100	17,983	18,203	18,811	18,800	17,746	17,513	18,241	18,378	18,924	19,196
BLDG. REPLACE VALUE (x100)	695,500	730,000	715,885**	765,855	770,850	778,500	782,998	834,540	823,268	858,686	899,171	895,789

REVISED: JANUARY 2021

3. <u>Statewide Physical Security Enhancements</u>......\$500,000

Standard technological security measures should be implemented in all state facilities as feasible and vary based on numerous factors such as threat level, size and location of the facility. These measures include the installation of panic and intrusion alarms, card access, lock down buttons, intercoms, door release buttons and cameras. Other items such as reception windows, client service areas and secured parking may also be addressed at sites where applicable. The funds requested in this fiscal year would support the installation of security technology in approximately twenty state facilities. By completing these installations, all facilities with identified threat levels 1, 2 and 2+ will have appropriate security infrastructure.

Summary	Approved	Current	Budget	Budget	Futu	re Requiren	nents	
Cost Allocation:	Through FY '20	Year FY '21	Year FY '22	Year FY '23	FY '24	FY '25	FY '26- FY '31	Totals
Planning & Design, Outside Consultants								
Site Acquisition								
Construction								
Fit-Up	275	275	250	250	272	282	1,907	3,511
Total Appropriation for Fiscal Year(s)	275	275	250	250	272	282	1,907	3,511

4. <u>Statewide ~ Reuse, Planning, Realignment, and Contingency</u> <u>Annual Appropriation</u>......\$1,000,000

The sum of \$500,000 is requested in FY 2022 and \$500,000 in FY 2023 for contingency, planning, and reuse. The combination of the three categories provides greater flexibly to the department to respond to changing market trends, place a greater emphasis on the planning phase, and address the planned and unplanned needs of our customers.

These funds will be used to respond to the changing programmatic needs of the agencies and departments we serve through space moves and space modifications. As agencies and departments look for opportunities to become more efficient, enhance communication and collaboration, and integrate new programs, they have associated space modification requests.

The Planning Phase, the most critical phase of project development. During this phase, our planning team develops scopes of work, a cost estimate, and project delivery schedule. This will help reduce or eliminate scope creep, result in greater accuracy in the development of project estimates and spending profiles, provide an accurate project delivery timeframe, and allow BGS to appropriately allocate resources in the design and construction phases of project delivery.

This appropriation will be used to cover shortfalls due to changing market conditions that affect bids, estimating challenges, and unforeseen conditions that impact project costs. These funds provide badly needed flexibility to support several hundred annual BGS projects. The contingency funds are essential to the department to address shortfalls created during the bidding process when bids exceed appropriations or available funding. Project estimating is not an exact science and is most often affected by market conditions. Contingency funds are also used to address shortfalls that occur as a result of unforeseen conditions and project funding is not available to cover those additional costs.

These funds provide the Commissioner with the ability to keep projects moving forward and with the necessary flexibility to use these funds where they are most needed. They are needed each year to support BGS in responding to the Legislature and Executive Direction as outlined in the Capital Bill.

Summary	Approved	Current	Budget	Budget	Futu	re Requirem	ients	
Cost Allocation:	Through FY '20	Year FY '21	Year FY '22	Year FY '23	FY '24	FY '25	FY '26- FY '31	Totals
Planning & Design, Outside Consultants								
Site Acquisition								
Construction	500	529	500	500	544	563	3,812	6,948
Fit-Up								
Total Appropriation for Fiscal Year(s)	500	529	500	500	544	563	3,812	6,948

In November of 2019, the design was started on the repairs to the precast filigree deck slab and the 3½ inch cast in place topcoat, due to high chloride contaminations (road salt). The design details the removal of the contaminated 3½ inch concrete topcoat, repair and/or replacement of the full depth concrete slab, and repair and/or replacement of the concrete beams. The drainage, electrical, ventilation, and fire suppression systems will also need to be replaced due to severe deterioration and to meet current code requirements. The parking garage will be closed during construction and temporary off-site parking is required.

The prior appropriations of \$12,931,094 have been used to complete the design and allows for the construction to start in late winter of 2021. The sum of \$3,093,000 in FY '22 is requested to complete the repairs to the parking structure.

Summary	Approved	Current	Budget	Budget	Futu	re Requiren	nents	
Cost Allocation:	Through FY '20	Year FY '21	Year FY '22	Year FY '23	FY '24	FY '25	FY '26- FY '31	Totals
Planning & Design, Outside Consultants	1,100							1,100
Site Acquisition								
Construction	4,431	7,400	3,093					14,924
Fit-Up								
Total Appropriation for Fiscal Year(s)	5,531	7,400	3,093					16,024

Southern State Correctional Facility (SSCF) is the next facility most critically in need of a door control system replacement. The system is over 15 years old and is a proprietary system requiring licensing by the contractor to be able to service the system and provide recommended upgrades. This system has had numerous failures since the facility opened and is difficult to service due to the limited number of contractors who are able to work on the system. The camera server at SSCF is end-of-life and has been temporarily repaired to allow camera function until the new system is installed. This facility will be upgraded to the system chosen for Northern State Correctional Facility (NSCF) in Newport, currently under construction. The existing perimeter intrusion detection system (PIDS) is also end-of-life. A new PIDS will be installed at SSCF that will integrate with the new touchscreen-based control system.

Design of the door control system replacement started in October of 2020. The scope of work also requires fit-up of the gymnasium to house inmates while door control work is being completed in living units. The gymnasium fit-up is a permanent renovation that will allow the facility to house inmates for future events.

Design is expected to be complete in May of 2021, with construction expected to begin as early as July and lasting about 10 months. This request is for funds to complete the construction for the door control system at SSCF, including DOC operational costs resulting from construction and Clerk of the Works expenses.

Summary	Approved	Current	Budget	Budget	Futur	e Requiren	nents	
Cost Allocation:	Through FY '20	Year FY '21	Year FY '22	Year FY '23	FY '24	FY '23	FY 24- FY '29	Totals
Planning & Design, Outside Consultants	150							
Site Acquisition								
Construction	1,300	1,000	2,100	700				5,250
Fit-Up								
Total Appropriation for Fiscal Year(s)	1,450	1,000	2,100	700				5,250

7. Rutland ~ Asa Bloomer Building - Major Renovation...... \$1,975,000

The Asa Bloomer Building came under state ownership on January 1, 2018 after being a lease to own property for 20 years. The building needs significant upgrades and improvements to bring it up to state standards for health and safety of state employees and the public who use this building for state services. This request continues with updating the end-of-life systems and vital repairs to sustain the building, specifically the replacement of the skylight and roof systems, as well as the investigation and repairs required to address flooding and odors from the basement sewer and stormwater systems.

Summary	Approved	Current	Budget	Budget	Futu	re Requiren	nents	
Cost Allocation:	Through FY '20	Year FY '21	Year FY '22	22 FY '23 FY '24 FY '25 FY '26 FY '31	FY '26- FY '31	Totals		
Planning & Design, Outside Consultants			100					100
Site Acquisition								
Construction	250	250	300	1,575				2,375
Fit-Up								
Total Appropriation for Fiscal Year(s)	250	250	400	1,575				2,475

The State House has undergone numerous renovations since being constructed in 1857. The air handling units (AHU) serving the House AHU-1 and 2, the Senate chamber AHU-3 and the Annex AHU-6, which contains the House committee rooms, were all installed during the 1970 renovation. These units which have an expected useful life of 20 years, are now 38 years past due for replacement. The two units AHU-4 and AHU-5 which serve the offices and committee rooms in the original building including the Senate Committee rooms, the Lieutenant Governor's office, the Governor's Ceremonial office and the Cedar Creek room were installed in 1995 and are approaching the expected end of life.

During the summer of 2018, with the record high temperatures and humidity, mold formed in the 20's and 40's which necessitated a very expensive clean-up effort to prepare the spaces for the 2019 legislative session. Part of the contributing reason is that we can cool the air, but do not have any provisions for dehumidification. The most common way to dehumidify the air is to sub-cool the air to wring the moisture out, then heat it back up to provide proper space temperature regulation. In a typical office building the internal heat gains in the building (lights, people, computers, printers, copiers, etc.) provide the necessary reheat to maintain a comfortable space temperature, while adequately removing the moisture at the cooling coil in the AHU. But the State House is virtually vacant during the hottest, most humid times of the year, so it lacks the necessary internal heat gains to properly control the humidity in the building, and the central heat plant is shut down for the summer, so some other method of controlling humidity is needed.

Occupancy of the building has increased significantly since most of these systems were installed. As such, they no longer provide the code minimum amount of ventilation air to the occupants. In light of the COVID pandemic of 2020, not only do we need to provide the code minimum amount of ventilation air for the occupants, but we need the ability to increase that ventilation component during times of a health crisis and move their air through more effective filtration during these events.

Summary	Approved	Current	Budget	Budget	Futu	re Requirer	nents	
Cost Allocation:	Through FY '20	Year FY '21	Year FY '22	Year FY '23	FY '24	FY '25	FY '26- FY '31	Totals
Planning & Design, Outside Consultants	500							500
Site Acquisition								
Construction				2,535				2,535
Fit-Up								
Total Appropriation for Fiscal Year(s)	500			2,535				3,035

9. <u>Newport ~ Courthouse Replacement</u>......\$1,032,000

The existing Vermont Superior Court of Orleans County currently functions in two adjacent buildings, the Orleans County Courthouse (county-owned) and the Orleans County District Court and State Office Building (state-owned). The Judicial Branch, Department of Corrections - Probation and Parole, and State's Attorney occupy the state-owned building, which suffers from significant programmatic inadequacies and functional obsolescence.

Continued use of the existing courthouse building in Newport will necessitate extensive investment to address long-term deficiencies in that building, including elevators, security infrastructure, and ADA access. Even with these improvements, the building would still not meet the needs of the Judiciary or Probation and Parole programs.

This funding request is to complete the programming and design for a new courthouse at a new location in Newport.

Summary	Approved	Current	Budget	Budget	Futu	re Requiren	nents	
Cost Allocation:	Through FY '20	Year FY '21	Year FY '22	Year FY '23	FY '24	FY '25	FY '26- FY '31	Totals
Planning & Design, Outside Consultants			507	525				1,032
Site Acquisition	1,500							1,500
Construction					4,345	3,935		8,280
Fit-Up								
Total Appropriation for Fiscal Year(s)	1,500		507	525	4,345	3,935		10,812

All State correctional facilities are in need of door control system replacement and have been prioritized based on severity. This request covers the remaining facilities that have not yet been upgraded (MVRCF, CRCF, NWSCF, CCWC, NERCF) and includes replacement of the relay-based door control systems with a PLC-based system utilizing touch-screen controls, integration of the existing intercom and camera systems into the touchscreen platform, and replacement of the existing perimeter intrusion detection systems on the secure perimeter fences with a system that will be connected to the touchscreens. This will upgrade all of the state's facilities to the current industry-standard technology, with a consistent platform across all facilities.

Construction will be extremely disruptive to the operation of the facilities and will require the relocation of inmates when work is being completed in living areas. This request is for funds to design and construct the new system in the remaining facilities and includes offsite housing costs for inmates when work is taking place in the living units, DOC operational costs to devote two officers to construction duty during the project, and full-time Clerk of the Works expenses.

With the delay in the SSCF project due to COVID-19, the FY '23 funds requested will be used to complete the designs for NERCF, CCWC, and MVRCF concurrently. The balance will be used to bid the project for construction in anticipation of funding in FY '24 for the NERCF and CCWC. FY '25 is for construction at MVRCF, as well as the design of CRCF and NWSCF if these facilities are not scheduled for replacement.

Summary	Approved	Current	Budget	Budget	Futu	re Requiren	nents	
Cost Allocation:	Through FY '20	Year FY '21	Year FY '22	Year FY '23	FY '24	FY '25	FY '26- FY '31	Totals
Planning & Design, Outside Consultants				671				671
Site Acquisition								
Construction					2,537	1,087	1,406	5,030
Fit-Up								
Total Appropriation for Fiscal Year(s)				671	2,537	1,087	1,406	5,701

The Vermont State House is one of the most heavily visited museums in the state with over 150,000 Vermonters, schoolchildren and tourists coming through its doors per year. With a newly resplendent golden dome, surmounted by a new statue of *Agriculture*, it will undoubtedly attract even more visitors in coming years. All that traffic, particularly during the legislative session in winter and spring, takes a toll on the most ephemeral elements of the late 20th century interior restoration of the State House, and this appropriation will provide the next step toward ensuring that carpets, draperies, upholstery, and other interior finishes keep pace, as time goes on, with their necessary ongoing replacement and repair.

Today's State House was carefully restored to its mid-19th century appearance from the early 1980's through 2000, with painstaking study of old photographs and inventories informing the replication of carpets, draperies and upholstery with many of the same materials from 140 years earlier. Now many of these materials have degraded due to heavy use, and if we are to keep the authentic interiors of the State House intact, a cycle of replacement and ongoing repair must continue.

We request funding to continue work to replace existing worn interior finishes; prioritizing replacing carpets and drapery in the Governor's Ceremonial Office, the Vestibule near the Governor's Ceremonial Office, the Hall of Flags, the Cedar Creek Room, the Senate Secretary's Office, and the House and Senate chambers.

Summary	Approved	Current	Budget	Budget	Futu	re Requiren	nents		
Cost Allocation:	Through FY '20	Year FY '21	Year FY '22	Year FY '23	FY '24	FY '25	FY '26- FY '31	Totals	
Planning & Design, Outside Consultants									
Site Acquisition									
Construction									
Fit-Up	45	75	51	53	55	57	133	469	
Total Appropriation for Fiscal Year(s)	45	75	51	53	55	57	133	469	

120 State Street is a modernist white marble clad structure with modest Art Deco architectural features. The building is listed on the National Register for Historic Places. The building has recently undergone a retrofit of the rear entry, to create a new accessible entrance and freight elevator, replacement of the stair towers, as well as flood proofing. The next phase of funding requested for this building is necessary to address the existing steam and condensate lines embedded in the floor slabs and exterior walls.

All existing steam and condensate lines are beyond their design life and are leaking in various locations throughout the facility. Although 1-2 floors will require relocation at any given time throughout construction, the plan is to reduce impact during construction by abandoning the existing steam and condensate lines and installing a new HVAC system to serve the entire building. This plan also addresses the existing HVAC system shortfalls, which does not provide fresh air or cooling throughout the entire facility. By rerouting the HVAC system to new duct work in the ceiling, we'll also have the opportunity to address the aging electrical wiring and provide an energy retrofit (lighting, etc.).

Summary	Approved	Current	Budget	Budget	Futu	Future Requirements		
Cost Allocation:	Through FY '20	Year FY '21	Year FY '22	Year FY '23	FY '24	FY '25	FY '26- FY '31	Totals
Planning & Design, Outside Consultants				525				525
Site Acquisition								
Construction					5,432	5,060		10,492
Fit-Up								
Total Appropriation for Fiscal Year(s)				525	5,432	5,060		11,017

The Windham Superior Courthouse has experienced many roof leaks for the past few years. Many repairs have been made to band-aid the problem. The roof is out of warranty and at the end of life. Continued leaks and emergency repairs impact maintenance activities and can damage equipment, interior fittings, furnishings, as well as present mold issues.

Summary	Approved	Current	Budget	Budget	Futu	re Requiren	nents	
Cost Allocation:	Through FY '20	Year FY '21	Year FY '22	Year FY '23	FY '24	FY '25	FY '26- FY '31	Totals
Planning & Design, Outside Consultants				100				100
Site Acquisition								
Construction					1,678			1,678
Fit-Up								
Total Appropriation for Fiscal Year(s)				100	1,678			1,778

14. Burlington ~ 32 Cherry Parking Garage Renovations...... \$865,000

In April of 2020, a Condition Appraisal Report detailing the conditions of the parking structure at the 32 Cherry Street Parking Garage was completed. The report recommends repairs to the concrete structure due to water and salt infiltration. This infiltration is causing severe deterioration to the driving surfaces causing spalling, ponding of water, and creating tripping hazards throughout the garage. The waterproofing membrane over the upper garage is also deteriorating, allowing water to infiltrate into the structure. This infiltration is creating cracking and spalling of the concrete roof deck, beams, and columns. Overhead spalling can fall and damage vehicles or employees. The drainage and fire suppression systems also need to be replaced due to severe deterioration.

Summary Cost Allocation:	Approved Through FY '20	Current Year FY '21	Budget Year FY '22	Budget Year FY '23	Future Requirements			
					FY '24	FY '25	FY '26- FY '31	Totals
Planning & Design, Outside Consultants								
Site Acquisition								
Construction				865	896			1,761
Fit-Up								
Total Appropriation for Fiscal Year(s)				865	896			1,761

15. <u>Rutland ~ Multimodal Garage Renovation</u>...... \$609,000

In April of 2020, a Condition Appraisal Report detailing the conditions of the precast concrete parking structure at the Rutland Multimodal Transit Center was completed. The report recommends repairs to the concrete structures due to water and salt infiltration. Protecting the concrete is important to maintaining the integrity and extending the service life of the parking structure. When the surface deteriorates, water, salt, and other elements can infiltrate the structure and result in corrosion of the reinforcing steel and connections between structural elements. The project would include repairs to the precast concrete structural beams and columns, replacement of joint sealants, new ground floor lighting, and repairs to the electrical systems and elevator equipment.

Summary	Approved	Current Year FY '21	Budget Year FY '22	Budget Year FY '23	Futu]		
Cost Allocation:	Through FY '20				FY '24	FY '25	FY '26- FY '31	Totals
Planning & Design, Outside Consultants				609				609
Site Acquisition								
Construction					3,259	4,385	5,528	13,172
Fit-Up								
Total Appropriation for Fiscal Year(s)				609	3,259	4,385	5,528	13,781

16. <u>Statewide ~ Stormwater Planning</u> \$609,000

On December 1, 2020, General Permit 3-9050 went into effect. General Permit 3-9050 is a permit for stormwater runoff from impervious surfaces from three or more acres. It is an important component of the Vermont Clean Water Act of 2015 (Act 64) and is designed to assist in the implementation of clean-up efforts in Lake Champlain, Lake Memphremagog, and stormwater-impaired waters, while also protecting high quality surface waters statewide. The Department of Environmental Conservation has identified eight sites that will require upgraded stormwater treatment systems to meet the current standards. Existing permits for three sites will expire this year, requiring a plan to be completed in 18 months. The funding is for the design and construction of stormwater systems for eight sites.

Summary	Approved	Current	Budget Year FY '22	Budget Year FY '23	Futu			
Cost Allocation:	Through FY '20	Year FY '21			FY '24	FY '25	FY '26- FY '31	Totals
Planning & Design, Outside Consultants				609				609
Site Acquisition								
Construction					1,470	1,087	5,554	8,111
Fit-Up								
Total Appropriation for Fiscal Year(s)				609	1,470	1,087	5,554	8,720

17. <u>Waterbury ~ WSOC Historic Core Roof Replacements</u>...... \$4,192,000

The project is for planned replacement of the remaining original slate roofs and copper appurtenances at the Waterbury State Office Complex Agency of Human Services Buildings B, C, D, F, and G, the Hanks Building, and the Department of Public Safety (DPS) Building. Leak repairs in 2020 found that the slates at on most of the buildings can no longer be repaired and need full replacement.

Summary	Approved	Current	Budget Year FY '22	Budget Year FY '23	Futu			
Cost Allocation:		Year FY '21			FY '24	FY '25	FY '26- FY '31	Totals
Planning & Design, Outside Consultants			1,043					1,043
Site Acquisition								
Construction				3,149	5,259	3,373	11,250	23,031
Fit-Up								
Total Appropriation for Fiscal Year(s)			1,043	3,149	5,259	3,373	11,250	24,074

18. <u>Montpelier ~ 111 State Street Renovation of Stack Area,</u> <u>HVAC Upgrades, and Elevator</u>.....\$158,000

111 State Street is significantly underused despite its central location. This proposed project will improve use of this essential Complex building by increasing available office space, reduce leased space, improve building systems, and improve accessibility. By optimizing the vacated State Library's stack area, this project will add up to 13,500 SF of general office space.

This project will create two floors of new office space in the stack area which will allow for the consolidation of Judiciary from leased space. The additional space will require a larger HVAC system, which provides the opportunity to replace the aging existing HVAC system with new equipment that is more efficient and provides fresh air and cooling throughout the facility. Improving accessibility will also be addressed by installing a new elevator shaft. A new elevator is seriously needed as the existing original elevator is outdated, does not meet elevator or ADA code, and many parts are no longer available.

Summary	Approved	Current Year FY '21	Budget Year FY '22	Budget Year FY '23	Futu]		
Cost Allocation:	Through FY '20				FY '24	FY '25	FY '26- FY '31	Totals
Planning & Design, Outside Consultants				158				158
Site Acquisition								
Construction					3,259	3,851	3,986	11,096
Fit-Up								
Total Appropriation for Fiscal Year(s)				158	3,259	3,851	3,986	11,254

19. <u>Montpelier ~ State House Exhibition/Interpretation</u> <u>Design and Construction</u>.....\$83,000


In 2020, the legislature passed a provision calling for the creation of a new Interpretive Plan for the State House—which later in 2021 will outline themes and stories that the building and its collections should call out. We expect to develop and implement a number of new exhibits, and to develop more audio tour and digital delivery systems for audience appreciation. Those projects are designed for the new approaches that all museums are developing for 21st century, post-pandemic visitor appreciation.

Summary	Approved	Current	Budget Year FY '22	Budget Year FY '23	Futu]		
Cost Allocation:	Through FY '20	Year FY '21			FY '24	FY '25	FY '26- FY '31	Totals
Planning & Design, Outside Consultants								
Site Acquisition								
Construction			41	42				83
Fit-Up								
Total Appropriation for Fiscal Year(s)			41	42				83

The building was constructed in 1987 as a District Courthouse. Since that time very little has been changed in the building; however, the needs of the Judiciary have changed in that time, and security needs have changed drastically since 9/11. The HVAC control system is pneumatically based, it requires cleaning and re-calibration every 6 months, and contractors who have the equipment and knowledge on these systems are becoming harder to find with every passing year. The mechanical systems have reached their useful life, replacement parts are becoming harder to obtain and the efficiency of the equipment is measurably less than modern equipment. Replacement of antiquated mechanical systems will require parts of the building to be unoccupied for periods of time. This is an ideal time to make changes in the floor plan to accommodate the needs of the Judiciary and improve the general security of the court and its personnel. Several attempts to correct the water intrusion from the failed flashing of the brick façade has been tried and for the most part corrected; however, water is passing through to the interior space. Replacement of the brick façade and wall insulation may be required to prevent rot and mold growth.

Summary	Approved	Current	Budget	Budget	Future Requirements		nents	
Cost Allocation:	Through FY '20	Year FY '21	Year FY '22	Year FY '23	FY '24	FY '25	FY '26- FY '31	Totals
Planning & Design, Outside Consultants	300							300
Site Acquisition								
Construction				1,521	3,149	3,802		8,472
Fit-Up								
Total Appropriation for Fiscal Year(s)	300			1,521	3,149	3,802		8,772

Total Request for FY 2022	\$18,707,474
Total Request for FY 2023	\$25,481,442
Total Request for Section 1 FY 2022 and FY 2023	\$44,188,916



AGENCY OF HUMAN SERVICES

SEC. 2 APPROPRIATIONS: AGENCY OF HUMAN SERVICES

The sum of \$13,550,000 is the total amount requested for fiscal years 2022 and 2023 to be appropriated to the Department of Buildings and General Services on behalf of the Agency of Human Services. The Commissioner is authorized to direct funds appropriated in this Section to the projects contained in this Section; the individual allocations in this Section are estimates only.

1. <u>Middlesex ~ Therapeutic Community Residence - Replacement</u>\$11,600,000 The Middlesex Therapeutic Community Residence (MTCR) was constructed as a temporary 7-bed facility in response to Tropical Storm Irene. The current facility is in dire need of replacement and is well beyond its useful life. The proposed replacement facility will be a 16-bed, state-owned facility to be constructed at the old Woodside Facility site in Essex. FY 2022 funds are requested to complete the construction of a new Physically Secure Recovery Residence.

Summary	Approved	Current Year FY '21	Budget	Budget Year FY '23	Futu]		
Cost Allocation:	Through FY '20		Year FY '22		FY '24	FY '25	FY '26- FY '31	Totals
Planning & Design, Outside Consultants	500	200						700
Site Acquisition	50							50
Construction	2,500	1,300	11,600					15,400
Fit-Up								
Total Appropriation for Fiscal Year(s)	3,050	1,500	11,600					16,150

2. Women's Correctional Facility / AHS Multipurpose Campus Facility

The Agency of Human Services (AHS) and the Department of Buildings and General Services are working with an outside consultant to develop a long-term recommendation for replacement of our aging and outdated correctional facilities. A final report is expected to be completed during the legislative session.

After reviewing the deferred maintenance costs, the recommendations from the ongoing feasibility study, the conditions of the present women's facility and the desire to address special populations, and provide vocational programming, it is the recommendation of AHS that Vermont work towards the creation of a new women's correctional facility and transitional programing while being prepared to explore campus style options if appropriate.

Summary	Approved	Current Year FY '21	Budget Year FY '22	Budget	Futu	re Requiren	nents	
Cost Allocation:	Through FY '20			Year FY '23	FY '24	FY '25	FY '26- FY '31	Totals
Planning & Design, Outside Consultants			500	1,000				1,500
Site Acquisition								
Construction								
Fit-Up								
Total Appropriation for Fiscal Year(s)			500	1,000				1,500


3. <u>Statewide ~ Correctional Facilities - Life Safety and Security</u> <u>Needs and Enhancement</u>.....\$450,000

FY 2022 and FY 2023 funds are requested to continue implementation of digital camera equipment and recording systems in all correctional facilities for enhanced security and inmate monitoring and to include additional cameras for compliance with the Prison Rape Elimination Act (PREA), 28 C.F.R. § 115.18. Continued improvements to the security and sanitary living conditions at correctional facilities are needed to ensure continued and improved safety for the public, staff, and inmates. Investments will include suicide abatement, fencing, and perimeter intrusion detection systems.

Summary	Approved	Current Year FY '21	Budget	Budget Year FY '23	Futu	nents		
Cost Allocation:	Through FY '20		Year FY '22		FY '24	FY '25	FY '26- FY '31	Totals
Planning & Design, Outside Consultants								
Site Acquisition								
Construction	250	225	250	200	225	225	1,500	2,875
Fit-Up								
Total Appropriation for Fiscal Year(s)	250	225	250	200	225	225	1,500	2,875

Total Request for FY 2022	\$12,350,000
Total Request for FY 2023	\$1,200,000
Total Request for Section 2 FY 2022 and FY 2023	\$13,550,000

JUDICIARY



JUDICIARY

SEC. 3 APPROPRIATIONS: JUDICIARY

No appropriation recommended in this section.

COMMERCE AND COMMUNITY DEVELOPMENT



AGENCY OF COMMERCE AND COMMUNITY DEVELOPMENT

SEC. 4 APPROPRIATIONS: AGENCY OF COMMERCE & COMMUNITY DEVELOPMENT

The sum of \$863,000 is the total amount requested for fiscal years 2022 and 2023 to be appropriated to the Agency of Commerce and Community Development. The Secretary is authorized to direct funds appropriated in this Section to the projects contained in this Section; the individual allocations in this Section are estimates only:

The sum of \$350,000 is requested for each of FY 2022 and FY 2023 for Historic Sites Maintenance. Funds are requested to address maintenance assuring that the eighty-one (81) buildings, structures, and sites are properly maintained at the State-Owned Historic Sites. Maintenance and repairs, including routine, preventive, emergency, deferred, ongoing, and major maintenance activities, will protect the infrastructure and prevent more costly capital work in the future. Work such as rehabilitation and repairs to foundations, roofs, structural deficiencies, furnace and HVAC replacements, ADA compliance and public/staff safety, painting, outdoor site work, upgrades to fire and security systems, and water and septic systems are undertaken with these funds.

2. <u>Underwater Preserves</u> \$50,000

The sum of \$25,000 is requested for each of FY 2022 and FY 2023 for Underwater Preserves. All underwater historic sites in the Vermont waters of Lake Champlain belong in public trust and under the authority of the Division for Historic Preservation (VDHP). It is VDHP's responsibility to protect, manage, promote, and interpret this public heritage and keep it safe from and for the diving and boating public. The Capital appropriation provides funds for the marking of the underwater preserves by mooring buoys and underwater signs; emergency response equipment for the boat provided by the Vermont State Police for Underwater Preserve monitoring; for the identification, documentation, and promotion of additional sites that could be opened to the public as preserves; conservation of recovered artifacts; and above water interpretive displays in partnership with the Lake Champlain Maritime Museum.

3. <u>Roadside Historic Markers</u>.....\$50,000

The sum of \$25,000 is requested for each of FY 2022 and FY 2023 for Roadside Historic Markers. These funds are requested for the continued erection and maintenance of Roadside Historic Site Markers. This program, which has been active since 1947, places new markers and replaces damaged or outdated markers across the State (and one in the Commonwealth of Virginia) to identify historically significant places, events or people. To date, 282 markers have been placed.

4.	Unmarked Burial Fund	\$63	.00	0
		$\psi \circ \circ$,	, • •	~

The sum of \$63,000 is requested to protect, preserve, move or reinter unmarked burial sites and human remains; to perform archaeological investigation assessments and monitoring, including radar scanning and any other nonintrusive technology or technique designed to establish the presence of human remains; to provide mediation and other appropriate dispute resolution services; and to acquire property or development rights.

Total Request for FY 2022	\$463,000
Total Request for FY 2023	\$400,000
Total Request for Section 4 FY 2022 and FY 2023	\$863,000

BUILDING

COMMUNITIES

GRANTS



BUILDING COMMUNITIES GRANTS

SEC. 5 APPROPRIATIONS: BUILDING COMMUNITIES GRANTS

The sum of \$1,800,000 is requested to be appropriated to the Agency of Commerce and Community Development for:

1. <u>Historic Preservation Grants</u>......\$600,000

This program provides 50/50 matching grants to non-profit organizations and municipalities for the restoration of historic structures. Historic community buildings such as town halls, libraries, churches, museums, and other structures like covered bridges are assisted with foundation, roofing, structural, steeple and other exterior work. Many projects provide new uses for underutilized or vacant buildings. This program continues to be of great interest to the public with 3-4 times as many applications received as can be funded, with an average grant amount of \$10,000. This program is a linchpin of the State's continuing partnership with the Preservation Trust of Vermont and can leverage substantial non-state funds. Overall, the matching share exceeds the amount awarded. Since FY 1986 the historic preservation grants have transformed community buildings all over the State and restored community use through this program.

2. <u>Historic Barns and Agricultural Grants</u>...... \$600,000

This program provides 50/50 matching grants for the restoration of historic agricultural buildings (barns). This program also continues to be of great interest to the public with about 5 times as many applications as can be funded each year. This represents an ongoing investment in historic agricultural resources across the State that began in 1992 and is responsible for preserving well over 100 historic agriculture buildings. Vermont's agricultural landscape is one of its most defining features, and historic barns are a dwindling resource, and of great interest to photographers and tourists.

3. <u>Cultural Facilities Grants</u>.....\$600,000

FY 2022 and FY 2023 funds are requested for the Cultural Facilities Competitive Grant Program to be administered by the Vermont Arts Council and made available on a one-for-one matching basis with funds raised from non-state sources. No such grant shall be available for a project receiving funding from any other appropriation of this act. The appropriations shall be awarded on a competitive basis. In recommending grant awards, a review panel shall give priority consideration to applicants who demonstrate greater financial need or are in underserved areas of the State.

The sum of \$1,800,000 is requested to be appropriated to the Department of Buildings and General Services for grant programs:

4. <u>Recreational Facilities Grants Program</u> \$600,000

The Recreational Facilities Grants Program provides competitive grants to municipalities and non-profit organizations to stimulate the creation and development of recreational opportunities in Vermont communities.

5. Human Services and Educational Facilities Grants: Human Services \$300,000

The Human Services and Educational Facilities Grants Program provides competitive grants to municipalities and to non-profit organizations for capital costs associated with the major maintenance, renovation or development of facilities for the delivery of human services and health care needs in Vermont communities.

6. Human Services and Educational Facilities Grants: Education \$300,000

The Human Services and Educational Facilities Grant Program provides competitive grants to municipalities and to non-profit organizations for capital costs associated with the major maintenance, and renovation or development of facilities for the delivery of educational needs in Vermont communities.

7. Regional Economic Development Grant Program \$600,000

The Regional Economic Development Grant program provides competitive grants for capital costs associated with major maintenance, renovation, or planning related to the development of facilities reasonably expected to create job opportunities in Vermont communities. Projects must promote financial engagement in either an individual community or recognized community service area.

The sum of \$600,000 is requested to be appropriated to the Agency of Agriculture for grant programs:

8. Competitive Grants Program: Agricultural Fair Capital Projects \$600,000

Competitive grants are awarded to fairs to make improvements to physical plant and infrastructure. Favored activities are bringing fairs up to code, especially for electricity, sewer and water, ADA, safety, and land purchased. Emphasis is placed on leveraging other funds and generating community support for the fairs through improvements to the infrastructure, which can be utilized by the whole community throughout the year, not just during fair days.

Total Request for FY 2022	\$2,100,000
Total Request for FY 2023	\$2,100,000
Total Request for Section 5 FY 2020 and FY 2021	\$4,200,000

EDUCATION



AGENCY OF EDUCATION

SEC. 6 APPROPRIATIONS: AGENCY OF EDUCATION

The sum of \$100,000 is the total amount requested for fiscal years 2022 and 2023 to be appropriated to the Agency of Education.

1. <u>Emergency Aid for School Construction</u>.....\$100,000

Funds are requested in FY 2022 and FY 2023 to the Agency of Education for funding the state share of aid for emergency school construction projects.

Total Request for FY 2022	\$50,000
Total Request for FY 2023	\$50,000
Total Request for Section 6 FY 2022 and FY 2023	\$100,000

UNIVERSITY OF

VERMONT



UNIVERSITY OF VERMONT

SEC. 7 APPROPRIATIONS: UNIVERSITY OF VERMONT


The sum of \$2,000,000 is the total amount requested for fiscal years 2022 and 2023 to be appropriated to the University of Vermont.

1. <u>Construction/Renovations/Major Maintenance</u>......\$2,000,000

These unspecified funds will address the University's critical needs for each year's priority objective in either construction, renovation, or major maintenance. This flexibility allows for the funds to be specifically directed to the institution's highest priority.

Total Request for FY 2022	\$1,000,000
Total Request for FY 2023	\$1,000,000
Total Request for Section 7 FY 2022 and FY 2023	\$2,000,000

STATE COLLEGES



VERMONT STATE COLLEGES

SEC. 8 APPROPRIATIONS: VERMONT STATE COLLEGES

The sum of \$4,000,000 is the total amount requested for fiscal years 2022 and 2023 to be appropriated to the Vermont State Colleges.


1. <u>Construction/Renovations/Major Maintenance</u>.....\$4,000,000

These unspecified funds will address the State Colleges' critical needs for each year's priority objective in either construction, renovation, or major maintenance. This flexibility allows for the funds to be specifically directed to the institutions' highest priority.

Total Request for FY 2022	\$2,000,000
Total Request for FY 2023	\$2,000,000
Total Request for Section 8 FY 2022 and FY 2023	\$4,000,000

NATURAL

RESOURCES



AGENCY OF NATURAL RESOURCES

SEC. 9 APPROPRIATIONS: AGENCY OF NATURAL RESOURCES

The sum of \$21,210,925 is the total amount requested for fiscal years 2022 and 2023 to be appropriated to the Agency of Natural Resources. The Secretary is authorized to direct funds appropriated in this Section to the projects contained in this Section; the individual allocations in this Section are estimates only:

Department of Environmental Conservation (DEC)

This ongoing program, initiated in 1997, provides funding for public drinking water systems, for planning, constructing, repairing or improving drinking water systems to enable compliance with state and federal drinking water standards. It leverages federal funds at the rate of \$5 federal to every \$1 of state dollars spent. Funding is critical to maintaining or attaining safe drinking water for Vermont's public water systems.

2. <u>Dam Safety and Hydrology Projects</u>..... \$1,115,000

Requested funds will be used for repair, major maintenance, and specialized engineering assessments of state-owned dams.

3. <u>Waterbury Dam Spillway Project</u>.....\$1,500,000

This project consists of partnering with the US Army Corps of Engineers (USACE) for that organization to construct major public safety upgrades to the Waterbury Dam. These repairs are critical to the safety of lives and property downstream. The Waterbury Reservoir is an important recreational facility generating economic activity in surrounding areas. The repairs, once made, will also restore degraded shoreland habitat in the reservoir, and degraded habitat and fisheries in the Little River below the Dam.

Department of Forest, Parks and Recreation

4. <u>State Parks Major Maintenance</u>.....\$10,010,000

Rehabilitation and improvements to Department infrastructure assets directly related to the mission of the Department, with a primary focus on State Parks. Funding is spent within four categories of projects including emergency sewage system repair, system improvements on park and forest roads and larger scale initiatives which include renovations and improvements to major structures and facilities including significant day use beaches, campground toilet buildings and customer service initiatives such as cabins and playgrounds.

5. Rustic Cabin Construction Program......\$1,000,000

Construction of 20-25 additional rustic camping cabins in State Parks. The construction of these rustic cabins will build on a successful program that has proven to enhance park revenue, expand offerings, and increase access to the camping experience for Vermonters and guests who wish to enjoy all the Vermont outdoors has to offer. A Capital Bill appropriation will provide the funding to execute the site improvement and building construction; completion of this work will rely heavily on local private contractors.

6. <u>3-Acre Stormwater Rule Compliance</u>.....\$329,000

With the adoption of the 3-Acre Stormwater Rule, Vermont State Parks will require immediate capital investment to appropriately treat approximately 119 acres of impervious footprint estimated by professional engineers in the developed State Park properties that meet the 3-Acre threshold in the Lake Champlain and Lake Memphremagog Watersheds.

7. Gifford Woods and Groton Maintenance Facilities......\$480,000

These facilities are past the end of their service lives and represent an increasing liability. They provide operations and maintenance support to over half of Vermont State Parks. A combined and coordinated design and planning effort will create an efficiency in replacement of these critical functions resulting in modern, flexible space which meets current applicable work safety standards, with reduced upkeep and energy costs over the current facilities. The Gifford Woods project is the highest priority due to an engineering assessment that prompted contingency planning for emergency re-location of staff and reduced function in the event of structure failure.

Department of Fish & Wildlife

8. Fishing Access Areas.....\$200,000

The Department is continuing to work on upgrading its boat ramps and fishing platforms around the state. Many boat ramps need significant repairs and the platforms do not meet current ADA guidelines as they are lacking accessible routes from the parking lots to the platforms. Capital investments are required as federal funding has declined >15% from a high 10 years ago, leaving less money available for infrastructure improvements. As a result, a larger percentage of the program budget must be spent on operation and maintenance leaving infrastructure projects to be pushed back due to lack of funding.

9. <u>Conservation Camps</u>.....\$45,000

Repairs to various Camp infrastructure including the male staff cabin at Buck Lake in Woodbury; the male and female staff cabins, and the shooting range at Kehoe in Castleton.

10. Hatchery Improvements.....\$1,583,000

Various equipment replacement and repairs at the Bald Hill, Bennington, and Salisbury Fish Culture Stations, new lab equipment for the Fish Health Program, and installation of a solar array at the Salisbury Station.

11. Shooting Range Improvements.....\$30,000

Installation of a concrete slab and backdrop for shotgun sighting at the Hammond Cover Shooting Range in Hartland; Adding roofs to the existing structures at the West Mountain Shooting Range in Ferdinand to prevent deterioration of the facilities.

12. Public Access Infrastructure.....\$265,000

Maintenance and improvements to bridges, information kiosks, buildings, wildlife viewing stations and other facilities throughout the 10 Wildlife Management areas consisting of 135,000 acres of land.

13. Buildings and Infrastructure Improvements.....\$225,000

The Fish and Wildlife Department maintains employee residences, workshops, outbuildings, office space and education facilities at its Fish Culture Stations, Wildlife Refuges, and Conservation Camps. Since the tenants of the residences are required to reside in Department-provided housing as a condition of their employment, the Department is committed to providing safe and well-maintained residences for employees and their families.

Total Request for FY 2022	\$10.562,214
Total Request for FY 2023	<u>\$10,648,711</u>
Total Request for Section 9 FY 2022 and FY 2023	\$21,210,925

CLEAN WATER



CLEAN WATER

SEC. 10 APPROPRIATIONS: CLEAN WATER

The sum of \$22,000,000 is the total amount requested for fiscal years 2022 and 2023 for Clean Water.

The following requests are made for FY2022:

Agency of Food and Markets

1. Water Quality Grants.....\$3,4369,109

The Agency of Agriculture, Food and Markets provides grants and contracts pursuant to 6 V.S.A. § 4900 for capital expenditure that include the installation of Best Management Practices (BMPs) on farms in Vermont. The BMPs are to protect water quality and could include manure storage, collection, and mitigation of rainwater off buildings, collection and storage of silage leachate, structures to mitigate other on-farm water quality issues. Capital funds also support the Agency's conservation and grass waterway programs.

Agency of Natural Resources – Department of Environmental Conservation

2. Clean Water State Revolving Fund (CWSRF).....\$1,563,891

This ongoing program, which leverages \$5 federal dollars for every \$1 in state match, provides low-interest loans for municipal stormwater, wastewater, and natural resources projects. CWSRF loans support a wide range of water-quality projects that include combined sewer overflow abatement (CSO), plant refurbishment, plant upgrades, sludge and septage improvements, sewer line replacement and extension, pump station upgrades, plant enlargements, stormwater improvements, and municipally sponsored private wastewater disposal systems.

3. Municipal Pollution Control Grants......\$3,300,000

Municipal pollution control grants, authorized by Title 10 Chapter 55, provide financial assistance to Vermont municipalities to fund combined sewer overflow abatement, dry weather flow treatment, and sludge and septage treatment facilities. These grants generally supplement loans that are funded through the Clean Water State Revolving Fund (CWSRF). Municipalities will need to make significant investments in clean water to meet requirements of the EPA total maximum daily limits for phosphorous in Lake Champlain and the 2015 Vermont Clean Water Act (Act 64). Statewide, the total anticipated cost for water quality improvements for municipal wastewater is estimated at over \$1 billion over the next 20 years.

Agency of Natural Resources – Department of Forests, Parks and Recreation

4. Forestry Access Road Improvements......\$500,000

This project implements best management practices (BMPs) on ANR's roads and trails network to reduce nutrient and sediment pollution into Vermont waters to meet water quality targets.

Vermont Housing and Conservation Board

5. Agricultural Water Quality Projects......\$900,000

Farm Improvement - VHCB uses this funding to award grants to farmers for water quality-related capital improvements. Eligible projects include production area improvements, manure management projects, farm equipment and pasture management. Grants typically help farmers pay for project components that state and federal grant programs cannot cover. In cases of significant hardship, the grants may assist farmers who are otherwise unable to fully meet the cost share requirements for priority AAFM BMP or Natural Resources Conservation Service projects.

Farmland Retirement - VHCB will work closely with other partners – particularly AAFM and ANR – to identify agricultural land that is difficult to farm without adversely impacting water quality. These funds allow VHCB to help fund the purchase and/or conservation of such properties with a goal of taking them all or mostly out of production. All grants require perpetual conservation restrictions.

VHCB requests language similar to previous years clarifying that the grants can be used by farmers to meet state or federal program cost share requirements.

6. Land Conservation and Water Quality Projects......\$1,300,000

Part of VHCB's core funding, this allocation will be used for grants to eligible applicants (land trusts and other conservation non-profits, towns, certain state agencies) for conservation and water-quality related investments in fee lands and conservation easements. All grants will require perpetual conservation restrictions. Those with surface waters will include specific water quality-related easement provisions such as riparian buffers and wetlands protection zones.

The following request is made for FY2023:

7. <u>Clean Water FY2021 Request</u>.....\$11,000,000

The sum of \$11,000,000 is appropriated in FY 2023 for projects related to implementation of the Vermont Clean Water Act, including stormwater management projects implemented by municipalities and local and regional stormwater utilities; purchase of agricultural easements; stream restoration projects; livestock exclusion fencing; barnyard practices including systems for manure management, silage leachate treatment, and milk house wastewater; wetlands and floodplain restoration; qualified costs related to highway stormwater management; road and culvert projects; salt and sand storage facilities; combined sewer overflow abatement efforts; capital-eligible equipment with demonstrated water benefits. such quality as street sweepers, vactors, hydro seeders and dragline manure injection systems; and wastewater treatment facility upgrades. Pursuant to 10 V.S.A. 1389(a)(1)(B), the Clean Water Board will recommend clean water projects to be funded by capital appropriations to the Secretary of Administration.

Total Request for FY 2022	\$11,000,000
Total Request for FY 2023	\$11,000,000
Total Request for Section 10 FY 2022 and FY 2023	\$22,000,000

MILITARY



DEPARTMENT OF THE MILITARY

SEC. 11 APPROPRIATIONS: DEPARTMENT OF THE MILITARY

The sum of \$1,800,000 is the total amount requested for fiscal years 2022 and 2023 to be appropriated to the Department of the Military. The Military is authorized to direct funds appropriated in this Section to the projects contained in this Section.

1. <u>Major Maintenance; Land Acquisitions; Renovations</u> <u>Federal Match Construction</u>......\$1,800,000

The requested funds would be used for maintenance, renovations, roof replacements, ADA renovations, and energy upgrades. These projects are generally funded between 75% / 25% and 50% / 50% in Federal / State split, and these improvements directly increase the State bondable Assets with little or no debt load liability to the State budget.

Total Request for FY 2022	\$900,000
Total Request for FY 2023	\$900,000
Total Request for Section 11 FY 2022 and FY 2023	\$1,800,000

PUBLIC SAFETY



DEPARTMENT OF PUBLIC SAFETY

SEC. 12 APPROPRIATIONS: DEPARTMENT OF PUBLIC SAFETY

The sum of \$6,168,488 is the total amount requested for fiscal years 2022 and 2023, to be appropriated to the Department of Buildings and General Services for the Department of Public Safety.

1. <u>Williston Public Safety Field Station</u>.....\$5,618,488

This funding is requested to complete construction of the new Williston Public Safety Field Station. Design is expected to be completed in FY21.

Summary	Approved	Current	Budget	Budget	Futu	re Requiren	nents	
Cost Allocation:	Through FY ²⁰	Year FY '21	Year FY '22	Year FY '23	FY '24	FY '25	FY '26- FY '31	Totals
Planning & Design, Outside Consultants	600							600
Site Acquisition	1,550							1,550
Construction		11,000	5,619					16,619
Fit-Up								
Total Appropriation for Fiscal Year(s)	2,150	11,000	5,619					18,769

2. <u>Pittsford: Feasibility Study, Vermont Police Academy</u>.....\$50,000


Conduct a feasibility study to examine whether a roof can be installed over the firing range and a second study to examine how the main building and west cottages can best be utilized.

3. <u>Middlesex: Renovation, Field Station (Berlin)</u>.....\$500,000

This funding is requested to augment past funding to provide a paved parking area, security fence and exterior video cameras. The gravel parking and drive need to be reconstructed to provide a proper base for pavement. The fence around a portion of the parking area and the drive is needed to provide additional security to prevent easy access to vehicles parked overnight, temporary storage of vehicle evidence, and an enclosed vehicle sally port to prevent escape from the processing area.

Summary	Approved	Current	Budget	Budget	Futu	re Requiren	nents	
Cost Allocation:	Through FY '20	Year FY '21	Year FY '22	Year FY '23	FY '24	FY '25	FY '26- FY '31	Totals
Planning & Design, Outside Consultants	700	2,000	500					3,200
Site Acquisition								
Construction								
Fit-Up								
Total Appropriation for Fiscal Year(s)	700	2,000	500					3,200

Total Request for FY 2022	\$6,118,488
Total Request for FY 2023	\$50,000
Total Request for Section 12 FY 2022 and FY 2023	\$6,168,488



AGENCY OF AGRICULTURE, FOOD AND MARKETS

SEC. 13 APPROPRIATIONS: AGENCY OF AGRICULTURE, FOOD AND MARKETS

The sum of \$610,000 is the total amount requested for fiscal years 2022 and 2023 to be appropriated to the Agency of Agriculture, Food and Markets. The Secretary is authorized to direct funds appropriated in this Section to the projects contained in this Section.

1. Eastern States Exposition - Vermont Building Major Maintenance............ \$610,000

The Vermont building at the Big E operates approximately 25 days per year, houses up to 30 vendors and generates over \$1.8 million dollars annually. Facility Condition Assessment report indicates the building needs approximately \$1.6 million in deferred maintenance over the next ten years. Immediate needs include major repairs or replacement of the slate roof, and restoration of the windows and woodwork on the two-story portion of the building.

Summary	Approved	Current	Budget	Budget	Futu	re Requiren	nents	
Cost Allocation:	Through FY ²⁰	Year FY '21	Year FY '22	Year FY '23	FY '24	FY '25	FY '26- FY '31	Totals
Planning & Design, Outside Consultants								
Site Acquisition								
Construction	200	280	260	350	235	225	3,200	4,750
Fit-Up								
Total Appropriation for Fiscal Year(s)	200	280	260	350	235	225	3,200	4,750

Total Request for FY 2022	\$260,000
Total Request for FY 2023	\$350,000
Total Request for Section 13 FY 2022 and FY 2023	\$610,000

FIRE PROTECTION



VERMONT RURAL FIRE PROTECTION

SEC. 14 APPROPRIATIONS: VERMONT RURAL FIRE PROTECTION

The sum of \$250,000 is the total amount requested for fiscal years 2022and 2023 to be appropriated to the Department of Public Safety for the Vermont Rural Fire Protection Task Force.

1. <u>Dry Hydrant Program</u>......\$250,000

Funds are requested to continue the dry hydrant program administered by the Vermont Rural Fire Protection Task Force. The purpose of the fund is to provide matching funds to municipalities to install dry hydrants adjacent to streams, lakes, ponds and rivers where fire departments can quickly refill pumpers without having to deal with ice, debris, etc. These improvements will enhance both regular and volunteer fire departments in responding to actual incidents. To ensure a sense of local ownership, all funding will require a 25% local match which may be fulfilled through in-kind donations or services.

Total Request for FY 2022	\$125,000
Total Request for FY 2023	\$125,000
Total Request for Section 14 FY 2022 and FY 2023	\$250,000



DEPARTMENT OF LABOR

SEC. 15 APPROPRIATIONS: DEPARTMENT OF LABOR

The sum of \$1,500,000 is the total amount requested for fiscal years 2022 and 2023 to be appropriated to the Vermont Department of Labor.

1. <u>Montpelier: Department of Labor – Facilities Modernization</u>......\$1,500,000

Funds are requested for the continuation of the renovations to the building at 5 Green Mountain Drive. Built in the 1960's, the building has never received system upgrades or a major interior refurbishment. In 2018 a Facility Condition Assessment (FCA) was completed and reports that the building will need \$1.9 million in deferred and scheduled maintenance by 2020.

The three-story building is split into many smaller private offices that do not comply with the BGS Space Management Standards and Strategies. Renovating the interior to bring it up to the standards will result in a more collaborative work environment and a more efficient use of space.

Summary	Approved	Current					Budget	-	-	Future Requirements				
Cost Allocation:	Through FY '20	Year FY '21	Year FY '22	Year FY '23	FY '24	FY '25	FY '26- FY '31	Totals						
Planning & Design, Outside Consultants	120	300						420						
Site Acquisition														
Construction			500	1,000				1,500						
Fit-Up														
Total Appropriation for Fiscal Year(s)	120	300	500	1,000				1,920						

Total Request for FY 2022	\$500,000
Total Request for FY 2023	\$1,000,00 <u>0</u>
Total Request for Section 12 FY 2022 and FY 2023	\$1,500,000

VT HOUSING AND



VERMONT HOUSING AND CONSERVATION BOARD

SEC. 16 APPROPRIATIONS: VERMONT HOUSING AND CONSERVATION BOARD

The sum of \$3,600,000 is the total amount requested for fiscal years 2022 and 2023 to be appropriated to the Vermont Housing and Conservation Board.

VHCB will award capital bill funds to projects that build and improve housing to make it more available and affordable. Projects will include 1) serving those experiencing homelessness and other vulnerable populations; 2) preserving housing at risk of becoming unaffordable due to market pressures, expiring federal contracts or deterioration: 3) creating housing in the most costly and stressed rental markets; 4) providing affordable housing in areas of opportunity; 5) redeveloping distressed properties in the downtowns and village centers; and 6) creating homes that working Vermonters with moderate incomes can afford and buy.

VHCB will also use capital bill funds for the conservation of agricultural lands, diversification of the farm economy, and access to ownership by the next generation of farm and food entrepreneurs. Other conservation projects will support the permanent protection outdoor recreation assets and protect natural areas, forestland, and habitat. Funds will be used for the purchase development rights or fee simple acquisitions.

VHCB requests language similar to previous years permitting the use of capital or appropriations bill funding for housing and conservation projects as needed provided the totals are consistent.

Total Request for FY 2022	\$1,800,000
Total Request for FY 2023	\$1,800,000
Total Request for Section 17 FY 2022 and FY 2023	\$3,600,000

DIGITAL SERVICES



AGENCY OF DIGITAL SERVICES

SEC. 19 APPROPRIATIONS: AGENCY OF DIGITAL SERVICES

The sum of \$250,000 is the total amount requested for fiscal years 2022 and 2023 to be appropriated to the Agency of Digital Services.


1. <u>VT Center for Geographic Information – Digital Orthophotographic</u> <u>Quadrangle Mapping</u>......\$250,000

The requested Capital funding is used to continue the State's engineering quality Orthophotographic imagery collection at a resolution that supports statewide resiliency planning and high-quality infrastructure management and planning needs of agencies, towns, and Regional Planning Commissions as well as the general public.

The orthophotographic imagery acquisition program is part of a long-term, continuous, imagery collection cycle in the state. Complete statewide imagery collection is completed every five years as 20% of the State is collected every year.

Total Request for FY 2022	\$125,000
Total Request for FY 2023	\$125,000
Total Request for Section 19 FY 2022 and FY 2023	\$250,000

AUTHORITIES



REALLOCATION OF FUNDS

SEC. 18 REALLOCATION OF FUNDS

The following sums are reallocated to the Department of Buildings and General Services from prior capital appropriations to defray expenditures authorized in Section 1 of this act:

1. Public Safety

a. 2140991801 - School Safety & Security Grant	\$840,000
b. 2140991901 - School Safety and Security	\$34,000

2. Public Service

a. 2240991801 - VTA Wireless Network......\$898,451

3. <u>Department of Labor</u>

a.	4100991901 - ACTE Equip Grant Pilot	\$262,691
b.	4100992001 - ACTE Equip Grant Pilot	\$299,809

4. Buildings and General Services

a.	1708400210 - 109 and 111 State Street	\$45,128
b.	1808400230 - 109 and 111 State Street	\$31,250
C.	2004200230 - Windsor (SECF): Renovation Cost ANR	\$700,000

TOTAL REALLOCATIONS AND TRANSFERS IN FY 2022......\$3,111,329

GENERAL OBLIGATION BONDS, APPROPRIATIONS AND TRANSFERS

SEC. 19 GENERAL OBLIGATION BONDS, APPROPRIATIONS AND TRANSFERS

The State Treasurer is authorized to issue general obligation bonds in the amount of \$123,180,000 for the purpose of funding the appropriations of this act. The State Treasurer, with the approval of the Governor, shall determine the appropriate form and maturity of the bonds authorized by this section consistent with the underlying nature of the appropriation to be funded. The State Treasurer shall allocate the estimated cost of bond issuance or issuances to the entities to which funds are appropriated pursuant to this section and for which bonding is required as the source of funds, pursuant to 32 V.S.A. §954.

PROPERTY TRANSACTIONS

SEC. 20 DEPARTMENT OF BUILDINGS AND GENERAL SERVICES: PROPERTY TRANSACTIONS

SALE OF BALDWIN STREET PROPERTIES

The Commissioner of Buildings and General Services is authorized to sell the properties located at 9, 13, 14 and 16 Baldwin Street in Montpelier, Vermont pursuant to the requirements of 29 V.S.A. § 166. The proceeds from the sale shall be appropriated to future capital construction projects.

SALE OF SOUTHEAST STATE CORRECTIONAL FACILITY

The Commissioner of Buildings and General Services is authorized to sell the property known as the Southeast State Correctional Facility, located at 546 State Farm Road, Windsor, Vermont pursuant to the requirements of 29 V.S.A. § 166. The proceeds from the sale shall be appropriated to future capital construction projects.

MISCELLANEOUS PROVISIONS

SEC. 21 DEPARTMENT OF BUILDINGS AND GENERAL SERVICES: MISCELLANEOUS PROVISIONS

133 STATE STREET RENOVATIONS

Acts of 2017 No. 84 Sec. 2 (c) (12) shall be amended as follows: (12) Montpelier, 133 State Street, renovations of mainframe workspace to Office Space (Agency of Digital Services): \$700,000.00

SUNSET LEGISLATIVE TEMPORARY EXCLUSIVE USE OF SPACE

Sec. XX. 2020 Acts and Resolves No. 154, Sec. E.126.2 is amended to read:

(a)The General Assembly currently finds that it may be necessary for the Legislative Branch to use space in addition to the State House in Montpelier during the 2021 22 biennium to meet social distancing requirements and mitigate the public health impacts of the COVID-19 pandemic.

(b)The purpose of Sec. E.126.3 of this act is to provide alternative locations during the 2021–22 biennium of the General Assembly for the Legislative Branch to use in order to protect the public health, safety, and welfare during the COVID-19 pandemic while also maintaining the ability of the Legislative Branch to perform its constitutional legislative duties.

"[Repealed]"

Sec. XX. 2020 Acts and Resolves No. 154, Sec. E.126.3 is amended to read:

(a) Notwithstanding the provisions of 29 V.S.A. §165 and any other provision of law to the contrary, in order to perform its constitutional duties, the Legislative Branch shall have exclusive use of alternative locations during the 2021–22 legislative biennium, including the following:

(1) 133 State Street:

(a)Basement: stock room and rooms 012, 016, 015, 021, and 022.

(b)First Floor: rooms 121, 122, and 126.

(c)Fourth Floor: board room.

(d)Fifth Floor: entire floor.

(2) 109 State Street:

(a)Basement: rooms B07 and B015 and surrounding space;

(b)Second floor: rooms 264, 267, 268, and 270.

(c)Fourth floor: conference room.

(3) 111 State Street: library stacks room on the second floor.

(b) The Sergeant at Arms and the Commissioner of Buildings and General Services shall consider ways to address any disruption to the functionality of the Executive and Legislative Branches in shared State building space.

(c) The authority of the Sergeant at Arms set forth in 2 V.S.A. chapter 62 shall apply in any rooms or spaces occupied by the Legislative Branch.


"[Repealed]"

EFFECTIVE DATE

SEC. 22 EFFECTIVE DATE

A. This Act shall take effect upon passage.

FINANCIAL SUMMARY



	Fiscal Year 2022 - 2023 Capital Budget Request		FY22 - FY23 CAPITAL BUDGET Departmental Requests	TAL BUDGET Requests		FY22-FY Gov	FY22-FY23 CAPITAL BUDGET Governor's Recommend	I I						
line #	Agency/Department: Project Description	Total Project Cost or Biennial Request	FY22 Department Request	artment est	FY22 & FY23 Total Department Request	Governor's Recommend FY22	Governor's Recommend FY23	Governor's Recommend Total	FY24	FY25	FY26	FY27	FY28-FY31	line #
Ι	Section 1: Agency of Administration													I
2	Buildings & General Services													2
ŝ	Statewide BGS Engineer/Architectural Cost - Annual Appropriation	\$7,371,916	3 624 474	3 747 442	7 371 916	3 624 474	3 747 442	7 371 916	3,878,602	4,014,354	4,154,856	4,300,276	17,803,142	£
4	Statewide Major Maintenance - Annual Appropriation	\$14,445,000	7,098,000	7,347,000	14,445,000	7,098,000	7,347,000	14,445,000	7,604,000	7,870,000	8,146,000	8,431,000	36,777,000	4
5	Statewide Physical Security Enhancements	\$517,000	254,000	263,000	517,000	250,000	250,000	500,000	272,000	282,000	291,000	302,000	1,314,000	5
6	Statewide Reuse/Planning/Realignment/Contingency - Annual Appropriation	\$1,032,000	507,000	525,000	1,032,000	500,000	500,000	1,000,000	544,000	563,000	582,000	603,000	2,627,000	9
7	Burlington 108 Cherry Street - Parking Garage	\$15,974,000	3 093 000	0	3 093 000	3 093 000		3 093 000						7
8	Springfield SSCF - Door Control	\$5,250,000	2 100 000	700 000	2 800 000	2 100 000	700 000	2 800 000						8
9	Rutland Asa Bloomer - Major Renovation	\$2,582,000	507,000	1,575,000	2,082,000	400,000	1,575,000	1,975,000						9
10	Montpelier Statehouse - HVAC Renovations	\$2,535,000	2,535,000	0	2,535,000	0	2,535,000	2,535,000						10
11	Newport Courthouse Replacement	\$9,312,000	507,000	525,000	1,032,000	507,000	525,000	1,032,000	4,345,000	3,935,000				11
12	Statewide MV CR NWCF NESCF - door controls	\$5,598,000	1 268 000	1 837 000	3 105 000	0	671 000	671 000	597 000	1 837 000	1 087 000	1 406 000		12
13	Montpelier Statehouse Carpets, seating, draperies, interior finishes	\$104,000	51 000	53 000	104 000	51 000	53 000	104 000	55 000	57 000	59 000	61 000	277 000	13
14	Montpelier 120 State Street - Steam Lines, Interior Renovation	\$11,017,000	\$0	\$525,000	525,000		525,000	525,000	5,432,000	5,060,000				14
15	15 Brattleboro Courthouse - re-roof	\$1,778,000	\$203,000	\$1,575,000	1,778,000	0	100,000	100,000	1,678,000					15
	Burlington 32 Cherry-Parking Garage Renovations	\$2,729,000	\$865,000	\$896,000	1,761,000	0	865,000	865,000	896,000				968,000	16
17	Rutland Multimodal Garage Renovation	\$13,781,000	\$609 000	\$0	609 000	0	609 000	609 000	3 259 000	4 385 000			5 528 000	17
18	Statewide Stormwater Planning (Design and Implementation in out years)	\$6,660,000	\$609 000	\$1 470 000	2 079 000	0	000 609	609 000	1 470 000	1 087 000	1 125 000	1 164 000	1 205 000	18
19	19 Waterbury WSOC-Historic Core Roof Replacements	\$24,074,000	\$3,043,000	\$3,149,000	6,192,000	1,043,000	3,149,000	4,192,000	3,659,000	3,773,000	3,891,000	4,013,000	4,546,000	19
20	Montpelier 111 State Street-Renovation of Stack Area, HVAC Upgrades, and Elevator	\$11,254,000	\$0	\$158,000	158,000	0	158,000	158,000	3,259,000	3,851,000	3,986,000			20
	Montpelier State House-Exhibition/Interpretation Design and Construction	\$83,000	\$41,000	\$42,000	83,000	41,000	42,000	83,000						21
22	White River Jct. Courthouse - Renovation	\$8,472,000	\$1,521,000	\$3,149,000	4,670,000	0	1,521,000	1,521,000	3,149,000	3,802,000				22
23	Ptitsford Fire & Police Academy-Reno of Main Building (Structural, Electric, Heat Plant)	\$12,058,000			0			0	218,000		5,818,000	6,022,000		23
24	Montrelier 133-109 State Street-Tunnel Waterproofing/Aiken Avenue Reconstruction	S1.382.000			0			0					1.382.000	24
25	Montpelier 110 State Street - Elevator, exterior restoration and access.	\$2,467,000			0			0	218,000	2,249,000				25
26	Windsor (SESCF) Demolition of Unsafe Unused Buildings	\$563,000			0			0		563 000				26
27	Montpelier State House-Structural Repairs Design and Construction	\$1,273,000			0			0	109 000		1 164 000			27
28	Newport NSCF - Boiler Replacement	\$5,209,000			0			0	571,000	4,638,000				28
29	Barre Courthouse Renovations	\$9,106,000			0			0	869,000	4,048,000	4,189,000			29
	Montpelier 133 State Street - Windows	\$2,961,000			0			0			1,455,000	1,506,000		30
31	Montpelier O&M Maintenance shop	\$1,164,000			0			0			1 164 000			31
32	32 Randolph Center VAEL Maintenance Shop	\$494,000			0			0	44 000	450 000				32
33	Springfield SSCF - Biomass Plant	\$3,829,000			0			0		338,000	3,491,000			33
	Randolph Center VTC/VAEL Shared Heat Plant	\$7,803,000			0			0			757,000	7,046,000		34
35	Montpelier 133 State Street-Refit of Vacant Space on Basement Level	\$1,164,000			0			0			1,164,000			35
36	36 Montpelier 109 State Street - HVAC Renovations and Exterior Shell Improvements	\$39,841,000			0			0			582 000	10 237 000	29 022 000	36
37	Swanton NWSCF-Pave the Perimeter Road	\$2,037,000			0			0			2 037 000			37
38	38 Montpelier State House-Mist System Design and Construction	\$582,000			0			0			582,000			38
	Montpelier Complex-Conversion from Steam to Hot Water	\$16,189,000			0			0			1,164,000	1,205,000	13,820,000	39
40														40
41	Agency of Administration	252,690,916	28,435,474	27,536,442	55,971,916	18,707,474	25,481,442	44,188,916	42,126,602	52,802,354	46,888,856	46,296,276	115,269,142	41
42							_							42

	Fiscal Year 2022 - 2023 Capital Budget Request		FY22 - FY23 CAPITAL BUDGET Departmental Requests	ITAL BUDGET d Requests		FY22-FY Gove	FY22-FY23 CAPITAL BUDGET Governor's Recommend	d d						
line #	Agency/Department: Project Description	Total Project Cost or Biennial Request	FY22 Department Request	FY23 Department Request	FY22 & FY23 Total Department Request	Governor's Recommend FY22	Governor's Recommend FY23	Governor's Recommend Total	FY24	FY25	FY26	FY27	FY28-FY31	line #
43	Section 2: Agency of Human Services													43
44	Middlesex Therapeutic Residential - Replacement	\$16,100,000	11 600 000	0	11 600 000	11 600 000	0	11 600 000						44
45	Women's Correctional Facility/AHS Multipurpose Campus Facility	TBD	1 000 000	10 000 000	11 000 000	500 000	1 000 000	1 500 000	TBD	TBD	TBD	TBD	TBD	45
46	Statewide Correctional Facility - Life Safety and Security Need a and Enhancements	\$450,000	250 000	200 000	450 000	250 000	200 000	450 000	225 000	225 000	250 000	250 000	1 000 000	46
47	Department of VT Health Access Integrated Eligibility and Enrollment	\$9,500,000	3,200,000	6,300,000	9,500,000	0	0	0						47
48														48
49	Agency of Human Services	26,050,000	16,050,000	16,500,000	32,550,000	12,350,000	1,200,000	13,550,000	225,000	225,000	250,000	250,000	1,000,000	49
50														50
51	Section 3: Judiciary													51
52	County Courthouse HVAC Systems	\$800,000	800,000	0	800,000	0	0	0						52
53	Barre Courthouse Security Renovations and Sally Port Addition	\$8,000,000	800,000	7,200,000	8,000,000	0	0	0						53
54					0			0						54
55	Judiciary	\$8,800,000	\$1,600,000	\$7,200,000	8,800,000	\$0	\$0	0	S0	S0	S0	S0	\$0	55
56														56
57	Section 4: Commerce and Community Development													57
58	Major Maintenance at all Sites Annual Appropriations	\$700,000	350,000	350,000	700,000	350,000	350,000	700,000	350,000	350,000	375,000	375,000	1,500,000	58
59	Underwater Preserves Annual Appropriations	\$50,000	25,000	25,000	50,000	25,000	25,000	50,000	30,000	30,000	30,000	30,000	120,000	59
60	Roadside Historic Markers Annual Appropriations	\$50,000	25 000	25 000	50 000	25 000	25 000	50 000	30 000	30 000	30 000	30 000	120 000	60
19	Unmarked Burial Fund	\$98,000	63 000	35 000	98 000	63 000	0	63 000	0	0	35 000	0	0	61
62														62
63	Commerce and Community Development	\$898,000	463,000	435,000	898,000	463,000	400,000	863,000	410,000	410,000	470,000	435,000	1,740,000	63
64														64
65	Section 5: Building Communities Grants													65
99	Historic Preservation Grants Annual Appropriations	\$400,000	200 000	200 000	400 000	300 000	300 000	600 000	250 000	250 000	250 000	250 000	1 100 000	99
67	Historic Barns and Agricultural Grants Annual Appropriations	\$400,000	200,000	200,000	400,000	300,000	300,000	600,000	250,000	250,000	250,000	250,000	1,100,000	67
89	Cultural Facilities Grant Annual Appropriations	\$400,000	200,000	200,000	400,000	300,000	300,000	600,000	200,000	200,000	200,000	200,000	800,000	68
69	Recreational Facilities Grants Annual Appropriations	\$400,000	200,000	200,000	400,000	300,000	300,000	600,000	200,000	200,000	200,000	200,000	800,000	69
2	Human services and education facilities Annual Appropriations Human Services	\$200,000	100 000	100 000	200 000	150 000	150 000	300 000	100 000	100 000	100 000	100 000	400 000	<i>0</i> /
12	Human services and education facilities Annual Appropriations education	\$200,000	100 000	100 000	200 000	150 000	150 000	300 000	100 000	100 000	100 000	100 000	400 000	2
7/		\$400,000	200,000	200,000	400,000	300,000	300,000	600,000	200,000	200,000	200,000	200,000	800,000	7 1
2 2	Agricultural Fair Capital Projects Competitive Grants Program	\$400,000	200,000	200,000	400,000	300,000	300,000	600,000	200,000	200,000	200,000	200,000	800,000	21
4/		000 000 63	000 007 -	000 007 -	000 000 0	000 001 0	000 001 0	000 000 1	000 000 -	. 100 000	000 000 -	. 100 000	000 000 /	4/
C/	Building Communities Grants	32,300,000	1,400,000	1,400,000	2,800,000	7,100,000	2,100,000	4,200,000	1,200,000	1,200,000	1,500,000	1,200,000	0,00,000	76
22	Saction 6: Aconov of Education													77
02		000 0000	100.001	100.000	000 000	000 02	20.000	100 001	00002	00002	00002	20.000	000 000	20
62		000,000	000,001	100,000	200,000	000,00	000'00	100,000	nnninc	nnninc	nnninc	000,00	200,000	262
80	Agency of Education	\$200,000	100,000	100,000	200,000	50,000	50,000	100,000	50,000	50,000	50,000	50,000	200,000	80
81														81
82	Section 7: University of Vermont													82
83	Construction, Renovations, Major Maintenance	\$4,100,000	2,000,000	2,100,000	4,100,000	1,000,000	1,000,000	2,000,000	2,200,000	2,300,000	2,400,000	2,500,000	11,000,000	83
84														84
85	University of Vermont	4,100,000	2,000,000	2,100,000	4,100,000	1,000,000	1,000,000	2,000,000	2,200,000	2,300,000	2,400,000	2,500,000	11,000,000	85
80						_	_			_	_	_		80

		EV11 EV13 CABE	CAT BUILDET		FY22-FY	FY22-FY23 CAPITAL BUDGET	GET						
Fiscal Year 2022 - 2023 Capital Budget Request		F122 - F123 CAFILAL BUDGET Departmental Requests	Requests		Gov	Governor's Recommend	q		-				
	Total Project Cost	FV22 Denartment	FV23 Denartment	FV22 & FV23	Governor's	Governor's	Governor's						
# #	or Biennial Request			Total Department Request	Recommend FY22	Recommend FY23	Recommend Total	FY24	FY25	FY26	FY27	FY28-FY31	line #
87 Section 8: Vermont State Colleges													87
88 Construction Renovations Major Maintenance	\$8,000,000	4 000 000	4 000 000	8 000 000	2 000 000	2 000 000	4 000 000	4 000 000	4 000 000	4 000 000	4 000 000	16 000 000	88
89 VSCS Transformation	\$20,000,000	10 000 000	10 000 000	20 000 000	0	0	0						89
90 Major Maintenance Emergency Fund	\$7,000,000	3,500,000	3,500,000	7,000,000	0	0	0	3,500,000	3,500,000	3,500,000	3,500,000	14,000,000	90
91 Energy Conservation	\$4,500,000	4,500,000		4,500,000	0	0	0						9I
92													92
93 Vermont State Colleges	es 39,500,000	22,000,000	17,500,000	39,500,000	2,000,000	2,000,000	4,000,000	7,500,000	7,500,000	7,500,000	7,500,000	30,000,000	93
64													94
95 Section 9: Agency of Natural Resources													95
96 Drinking Water Supply -Drinking Water State Revolving Fund 20% Match	\$4,428,925	2,215,714	2,213,211	4,428,925	2,215,714	2,213,211	4,428,925	2,213,211	2,213,211	2,213,211	2,213,211	8,852,844	96
97 Contaminants of Emerging Concern Special Fund	\$500,000	300,000	200,000	500,000	0	0	0						97
	\$1,115,000	310 000	805 000	1 115 000	310 000	805 000	1 115 000	2 269 750	715 000	100 000	70 000		98
99 Waterbury Dam Spillway Project	\$20,100,000	2 700 000	2 700 000	5 400 000	750 000	750 000	1 500 000	3 675 000	3 675 000	3 675 000	3 675 000		99
100 State Share (10%) of Federal Superfund and State Lead Hazardous Waste	\$10,400,000	0	0	0	0	0	0		7,000,000	1,810,000		1,590,000	100
101 Forest, Parks and Recreation - State Parks Major Maintenance	\$10,010,000	4,935,000	5,075,000	10,010,000	4,935,000	5,075,000	10,010,000	5,505,000	5,542,000	5,548,000	5,863,000	26,428,000	101
102 FPR - Rustic Cabin Construction Program	\$1,797,586			0	500,000	500,000	1,000,000						102
103 FPR - 3 acre Stormwater Rule Compliance	\$3,341,800	107 000	222 000	329 000	107 000	222 000	329 000	284 000	292 000	1 201 600	1 235 200	0	103
104 Gifford Woods and Groton Forest Park Maintenance Facilities	\$2,635,000	480 000	2 155 000	2 635 000	480 000		480 000	2 155 000	3 065 000				104
105 Fishing Access Area	\$200,000	100,000	100,000	200,000	100,000	100,000	200,000	100,000	100,000	150,000	150,000	600,000	105
106 Conservation Camps	\$45,000	45,000	0	45,000	45,000	0	45,000	50,000	50,000	50,000	50,000	200,000	106
107 Fishing Opportunities Hatchery Improvements	\$1,764,000	1,016,000	748,000	1,764,000	835,000	748,000	1,583,000	750,000	775,000	800,000	825,000	3,300,000	107
108 Shooting range improvements	\$30,000	10 000	20 000	30 000	10 000	20 000	30 000	20 000	20 000	20 000	20 000	80 000	108
	\$265,000	87 500	177 500	265 000	87 500	177 500	265 000	87 500	177 500	100 500	75 000	0	109
110 Fish and Wildlife Dept. Buildings infrastructure improvements	\$225,000	187,000	38,000	225,000	187,000	38,000	225,000	80,000	80,000	80,000	80,000	320,000	110
													111
112 Agency of Natural Resources	es \$56,857,311	\$12,493,214	\$14,453,711	26,946,925	\$10,562,214	\$10,648,711	21,210,925	\$17,189,461	\$23,704,711	\$15,748,311	\$14,256,411	\$41,370,844	112
													113
													114
115 Agency of Agriculture, Food & Markets	63 136 100	3 436 100		3 436 100	3 136 100		001 767 6						C11 A11
-	C01,004,00	201100-4C		601'00#'C	501°00+°C		2,100,109						117
-	\$1.563.891	1 563 891		1 563 891	1 563 891		1 563 891						118
_	\$3,300,000	3 300 000		3 300 000	3 300 000		3 300 000						611
120 Agency of Natural Resources - Forest, Parks and Recreation													120
121 Forestry Access Road Water Quality Improvements	\$500,000	500,000		500,000	500,000		500,000						121
122 Vermont Housing and Conservation Board													122
123 Agricultural Water Quality Projects	\$900,000	000 006		900 000	000 006		000 006						123
124 Land Conservation and Water Quality Projects	\$1,300,000	1 300 000		1 300 000	1 300 000		1 300 000						124
125 Clean Water FY 2023 Request	\$12,000,000		12,000,000	12,000,000		11,000,000	11,000,000	11,000,000	11,000,000	11,000,000	11,000,000	11,000,000	125
													071
127 Clean Water	er \$23,000,000	S11,000,000	\$12,000,000	23,000,000	\$11,000,000	S11,000,000	22,000,000	S11,000,000	\$11,000,000	S11,000,000	\$11,000,000	\$11,000,000	127
													128
													129
130 Major Maintenance; Land Acquisitions; Renovations; Federal Match Construction	\$2,976,000	1,393,000	1,583,000	2,976,000	900,000	900,000	1,800,000	1,381,500	5,118,100	1,939,000	763,200	12,567,600	130
132 Military	2.976.000	1.393.000	1.583.000	2.976.000	900.000	900,000	1.800.000	1.381.500	5.118.100	1.939.000	763.200	12.567.600	132
				000501/5#		1 1 1 1 1	000100017			-	-		133
	-	-	-		-	-			-	-	-		

	Fiscal Year 2022 - 2023 Capital Budget Request		FV22 - FV23 CAPITAL BUDGET	ITAL BUDGET		FY22-FY Gove	FY22-FY23 CAPITAL BUDGET Covernor's Pecommend	DGET						
-		Total Project Cost	<u>۳</u>	al Requests	FY22 & FY23	Governor's	Governor's	Governor's						
#	Agency/Department: Project Description		FY22 Department Request	FY 23 Department Request	Total Department Request	Recommend FY22	Recommend FY23	Recommend Total	FY24	FY25	FY26	FY27	FY28-FY31	line #
134	Section 12: Department Public Safety													134
135	135 Shaftsbury New Build Field Station	\$6,786,195	1 014 000	5 772 195	6 786 195			0						135
136	Williston Williston Public Safety Field Station	\$18,768,488	5 618 488		5 618 488	5 618 488		5 618 488						136
137	7 Pittsford Feasibility Study, Vermont Police Academy	\$50,000	50,000	0	50,000		50,000	50,000						137
138	3 Clarendon New Build, Field Station (Rutland)	\$7,873,712	0	1,049,490	1,049,490			0	5,974,222					138
135	139 St Johnsbury New Build or Renovation to be Determined, Field Station	\$7,269,543	0	0	0			0	1,086,223	6,183,320				139
140	140 Middlesex Renovation Field Station (Berlin)	\$3,200,000	500 000	0	500 000	500 000		500 000						140
141														141
142	Public Safety	43,947,938	7,182,488	6,821,685	14,004,173	6,118,488	50,000	6,168,488	7,060,445	6,183,320	0	0	0	142
143														143
144	Section 13: Agency of Agriculture, Food & Markets													144
145	Eastern States Exposition - Vermont Building Major Maintenance	S610,000	260 000	350 000	610 000	260 000	350 000	610 000	235 000	225 000	225 000	225 000	2 750 000	145
146														146
147	7 Agency of Agriculture	S610,000	\$260,000	\$350,000	610,000	\$260,000	\$350,000	610,000	\$235,000	\$225,000	\$225,000	\$225,000	\$2,750,000	147
148														148
149	Section 14: Vermont Rural Fire Protection													149
150	Dry Hydrant Program- Continue Program Grants Annual Appropriations	\$250,000	125 000	125 000	250 000	125 000	125 000	250 000	125 000	125 000	125 000	125 000	500 000	150
151														151
152	Vermont Rural Fire Protection	250,000	125,000	125,000	250,000	125,000	125,000	250,000	125,000	125,000	125,000	125,000	500,000	152
153														153
154	Section 15: Department of Labor													154
155	155 Montpelier Dept of Labor-Facilities Modernization Project	\$8,021,000	507 000	1 575 000	2 082 000	500 000	1 000 000	1 500 000	5 519 000					155
156														156
157	Department of Labor	\$8,021,000	\$507,000	\$1,575,000	2,082,000	\$500,000	\$1,000,000	1,500,000	5,519,000	0	0	0	0	157
158														158
159	Section 16: Vermont Housing and Conservation Board													159
161	160 Housing and Conservation	\$7,600,000	3 800 000	3 800 000	7 600 000	1 800 000	1 800 000	3 600 000	3 800 000	3 800 000	3 800 000	3 800 000	15 200 000	160
161														161
162	Vermont Housing and Conservation Board	\$7,600,000	3,800,000	3,800,000	7,600,000	1,800,000	1,800,000	3,600,000	3,800,000	3,800,000	3,800,000	3,800,000	15,200,000	162
163														163
164														164
165	Vermont Center For Geographic Information -Digital Orthophotography Mapping	\$250,000	125 000	125 000	250 000	125 000	125 000	250 000	125 000	125 000	125 000	125 000	625 000	165
166	5 DMV Core System Replacement IT Project [Submitted by DMV]	\$54,500,000	15 250 000	15 500 000	30 750 000	0	0	0						166
167														167
168	Agency of Digital Services	54,750,000	15,375,000	15,625,000	31,000,000	125,000	125,000	250,000	125,000	125,000	125,000	125,000	625,000	168
169														169
170	TOTAL - CAPITAL PROJECTS	533,051,165	124,184,176	129,104,838	253,289,014	68,061,176	58,230,153	126,291,329	100,447,008	115,068,485	92,021,167	88,825,887	249,422,586	170

Intellight Agency/Department: Project Description Total 1/1 Proposed Funding Available Total 0 1/1 Proposed Funding Available Section 18 Reallocations & Transfers 1 1/2 Pholic Safey 2140991801 - School Safety & Security Grant 1 1 1/3 Pholic Safey 2140991801 - School Safety and Sccurity Grant 1 1 1/3 Pholic Safey 2140991801 - School Safety and Sccurity Grant 1 1 1/3 Pholic Safey 2140991801 - ACTE Equip Grant Philot 1 1 1/3 Pholic Safey 2140991801 - ACTE Equip Grant Philot 1 1 1/3 Doil 410092100 - 109 and 111 State Street 1 1 1 1/3 BGS - 1708-400230 - 109 and 111 State Street 1 1 1 1 1/3 BGS - 2004200230 - Windect (former SECF) Renovation cost for relocation of F&W and FPR 1 1 1 1/3 BGS - 2004200230 - Windect (former SECF) Renovation cost for relocation of F&W and FPR 1 1 1/4 BGS - 2004200230 - Windect (former SECF) Renovation cost for relocation of F&W and FPR 1 </th <th>Total Project Cost or Bremial Request</th> <th>FY23 Department Request Request 840 000 34,000 898,451 262,691 298 89 31 250 45,128</th> <th>FY23 & FY23 Total Department Request 840 000 34,000 88,451 282,591 292 809</th> <th>Governor's Recommend FY22 840 000</th> <th>Governor's</th> <th></th> <th></th> <th></th> <th></th> <th></th> <th></th> <th></th>	Total Project Cost or Bremial Request	FY23 Department Request Request 840 000 34,000 898,451 262,691 298 89 31 250 45,128	FY23 & FY23 Total Department Request 840 000 34,000 88,451 282,591 292 809	Governor's Recommend FY22 840 000	Governor's							
ion 18 Realloca ion 5afety & Sea nool Safety and 5 afety and 5 afety and 5 afficience of the in Grant Pilot in Grant Pilot 11 State Street 11		, 840.000 34,000 888,451 262,691 298.09 31.250 45.128	840 000 34,000 898,451 262,691 299 809	840 000	FY23	Governor's Recommend Total	FY24	FY25	FY26	FY27	FY28-FY31	line #
ion 18 Realises biol Safety & Ss and Safety and S and Safety and S and Pilot ip Grant Pilot 11 State Street 11		 , 840.000 34,000 888,451 262,691 299.809 31.250 45.128 	840 000 34,000 898,451 262,691 299 809	840 000								171
nool Safety & Se nool Safety and S T A Wireless Ne up Grant Pilot 11 State Street 11 State Sta		840 000 34,000 888,451 263,691 299 809 31 250 45.128	840 000 34,000 898,451 262,691 299 809	840 000								172
nool Safety and S TA Wireless Ne go Grant Pilot in Grant Pilot 11 State Street 11 State Street		34,000 888,451 262,691 299,809 31,250 45,128	34,000 898,451 262,691 299 809			840 000						173
TA Wireless Ne hj Grant Pilot hj Grant Pilot 11 State Street 11 State		898,451 262,691 299 809 31 250 451,28	898,451 262,691 299 809	34,000		34,000						174
up Grant Pilot Dip Grant Pilot 11 State Street 11 State Street ormer SECF) Re- ormer SECF) Re- neral Obligation		262,691 299 809 31 250 45,128	262,691 299 809	898,451		898,451						175
up Grant Pilot 11 State Street 11 State Street omer SECF) Re omer SECF) Re meral Obligation		299 809 31 250 45.128	299 809	262,691		262,691						176
11 State Street 11 State Street ormer SECF) Re ormer al Obligation		31 250 45.128		299 809		299 809						177
11 State Street omer SECF) Re neral Obligatio		45.128	31 250	45 128		45 128						178
omer SECF) Re neral Obligation			45,128	31,250		31,250						179
neral Obligatio		700 000	700 000	700 000		700 000						180
neral Obligatio												181
neral Obligation Bonds and Appropriations	3	3,111,329 0	3,111,329	3,111,329	0	3,111,329	0	0	0	0	0	182
neral Obligation Bonds and Appropriations												183
												184
		123 180 000 0	123 180 000	123 180 000	0	123 180 000						185
												186
	al	123,180,000 0	123,180,000	123,180,000	0	123,180,000	0	0	0	0	0	187
188												188
189 TOTAL FUNDS AVAILABLE		126,291,329 0	126,291,329	126,291,329	0	126,291,329	0	0	0	0	0	189
190												190
191 SUMMARY												191
192 Total Spending		124,184,176 129,104,838	253,289,014	68,061,176	58,230,153	126,291,329						192
193 Revenues Available		126,291,329 2,107,153	126,291,329	126,291,329	58,230,153	126,291,329						193
194 Difference		2,107,153 (126,997,685)	(126,997,685)	58,230,153								194